NUO



PARTS LIST MANUAL

MODEL ALR-BS to order y

CHISEL SCALER



PART # 27100 - ERGONOMIC MODEL (SHOWN)

PART # 27200 - STRAIGHT MODEL



Search Website by Part Number Discount	Search Manual Library For Parts Manual & Lookup Part Numbers – Purchase or Request Quote	Can't Find Part or Manual? Request Help by Manufacturer, Model & Description
Equipment		Parts Order Form
		1 Nouline faile
	Search Manuals	22mgb
	Histope scale performant and period speptimetic party and some manuality in scale, per parts	NOC.
	theat	
ni Zapitrami i siya Yoni na kasarata ke tarata di katalari gani yaputanani. Na sali Ina Katalari mu Pani si Akazarata ke tarata da da Kata Alak Ying Katalari katalari Manan di Katan Rajata (Alaman) Katalari katalari padi Katana Raja (Katalari	SCOL Brand	
When Source Mades The DifferenceIII Sectors	* Vold	Alberts
Printe universe interest for any posterior in the second s		Oh.
200 2004 tol tourideta for Tableta for	Sond	DateTopics
An Andrew Territory Territory Territory Territory Territory Territory	Bit: Brailforte	Api pra con ·
State Second and Areas	Packharden. Ester Part Norder/Set repared/	24:36
Char State on A and Minash Minash and Minash State of Minash		A = x*
	Examples Enter Description fam Yes Are Locking For	CdPlac
		De
	21/14	Evel *

Discount-Equipment.com is your online resource for quality parts & equipment.

Florida: 561-964-4949 Outside Florida TOLL FREE: 877-690-3101

Need parts?

Click on this link: http://www.discount-equipment.com/category/5443-parts/ and choose one of the options to help get the right parts and equipment you are looking for. Please have the machine model and serial number available in order to help us get you the correct parts. If you don't find the part on the website or on one of the online manuals, please fill out the request form and one of our experienced staff members will get back to you with a quote for the right part that your machine needs.

We sell worldwide for the brands: Genie, Terex, JLG, MultiQuip, Mikasa, Essick, Whiteman, Mayco, Toro Stone, Diamond Products, Generac Magnum, Airman, Haulotte, Barreto,
Power Blanket, Nifty Lift, Atlas Copco, Chicago Pneumatic, Allmand, Miller Curber, Skyjack, Lull, Skytrak, Tsurumi, Husquvarna Target, Stow, Wacker, Sakai, Mi-T-M, Sullair, Basic, Dynapac, MBW, Weber, Bartell, Bennar Newman, Haulotte, Ditch Runner, Menegotti, Morrison, Contec, Buddy, Crown, Edco, Wyco, Bomag, Laymor, EZ Trench, Bil-Jax, F.S.
Curtis, Gehl Pavers, Heli, Honda, ICS/PowerGrit, IHI, Partner, Imer, Clipper, MMD, Koshin, Rice, CH&E, General Equipment, Amida, Coleman, NAC, Gradall, Square Shooter, Kent, Stanley, Tamco, Toku, Hatz, Kohler, Robin, Wisconsin, Northrock, Oztec, Toker TK, Rol-Air, APT, Wylie, Ingersoll Rand / Doosan, Innovatech, Con X, Ammann, Mecalac, Makinex, Smith Surface Prep,Small Line, Wanco, Yanmar

READ AND UNDERSTAND THE OPERATOR'S INSTRUCTION MANUAL THOROUGHLY **BEFORE ATTEMPTING TO OPERATE THIS EQUIPMENT.** Death or serious injury could occur if this equipment is used improperly.

SAFETY MESSAGES

Safety Instructions are proceeded by a graphic alert symbol of DANGER, WARNING, or CAUTION.



Indicates an imminent hazard which, if not avoided, will result in death or serious injury.



Indicates an imminent hazard which, if not avoided, can result in death or serious injury.



Indicates hazards which, if not avoided, could result in serious injury and or damage to the equipment.

AIR POWERED EQUIPMENT



When operating this equipment, the operator must wear approved job related safety attire. Eye and hearing protection must be worn at all times while equipment is in use as sound levels exceed 85 dBA. Steel toe safety shoes should be worn. Head protection is required if work is performed overhead. Wear proper dust mask based on material being removed.

Use the correct size air hose for the tool, $\frac{1}{2}$ diameter (minimum). Hose and fittings must be rated for safe handling in excess of 100 PSI pressure. The working pressure of this tool is 80-90 PSI and should never be allowed to exceed 100 PSI.

 ALR-E Limit the hose length to 30 feet (10 meters) maximum. Note: The pressure drop of 1/2" diameter hose is approximately 1 PSI per 90 linear feet.

 ALR-BS Limit the hose length to 30 feet (10 meters) maximum. Note: The pressure drop of 3/8" diameter hose is approximately 3 PSI per 90 linear feet.

 A filter/water separator must be provided on the air source to afford an adequate supply of clean, dry air to this tool. A lubricator should also be used. If a lubricator is unavailable, lubricate the tool daily by putting 6 to 7 drops of lightweight machine oil in the hose connector opening prior to connecting the air supply. In cold weather, use graphite oil for lubrication.



 Disconnect the air supply before removing or installing a chisel or accessory. Squeeze the hand lever to release all compressed air

from the tool. Use only genuine EDCO chisels and accessories with this equipment. Failure to do so may result in seriuos bodily injury or death.

Replace any damaged parts immediately. Use only genuine EDCO parts.

AIR POWERED EQUIPMENT CONTINUED

 To install or remove chisel: Disconnect the air supply Squeeze the hand lever to release all compressed air. Pull back in the spring loaded locking collar and hold while removing the chisel. Hold back on the spring lodaded lock-ing collar while firmlyseatingthenew chisel in the holder. Release collar to retain the chisel.

 The appropriate accessory must be used for the job at hand. Do NOT force the tool into the work. The hammer-ing action of the tool will perform the work for you. NEVER USE THE TOOL AS A PRY BAR. Damage to the equip-ment will result. If the tool does not seem to perform the work to your specifications, tryanother accessory or Contact Discount-equipment.

• To activate tool, attach the air sourcefirmly grip the tool and then squeeze the hand lever on the air valve.

CAUTION

 After releasing the air valve hand lever. the tool will continue to operate for up to 15 seconds. This is a normal result of stored

up pressure in the tool casing being released gradually. Be sure to firmly grip the tool until ALL air leaves the chamber.

• Remove the air source from the tool when not in use.

WARNING

· This equipment will create dust from the material being removed. That dust may contain a chemical known to the state of California to cause cancer and/or birth defects or other reproductive harm. Check the chemical properties of the materials to be removed.

CAUTION

It is the operator's responsibility to keep other people (workers, pedestrains, bystanders, etc.) away during operation.

Block off the work area in all directions with roping, safety netting, etc. for a safe distance. Failure to do so may result in others being injured by flying debris or exposing them to harmful dust and noise.

DUST WARNING

Some dust created by power sanding, sawing, grinding, drilling, and other construction activities contains chemicals known to cause cancer, birth defects, or other reproductive harm. Some examples of these chemicals are:

- Lead from lead-based paints, and
- Crystalline silica from bricks, concrete and other masonry products.

Your risk of exposure to these chemicals varies depending on how often you do this type of work. To reduce your risk: work in a well ventilated area, use a dust control system, such as an industrial-style vacuum, and wear approved personal safety equipment, such as a dust/particle respirator designed to filter out microscopic particles.



Printed in USA ©2012 JWA

03h

PARTS LIST MANUAL



MODEL ALR-BS

CHISEL SCALER

TABLE OF CONTENTS

Section

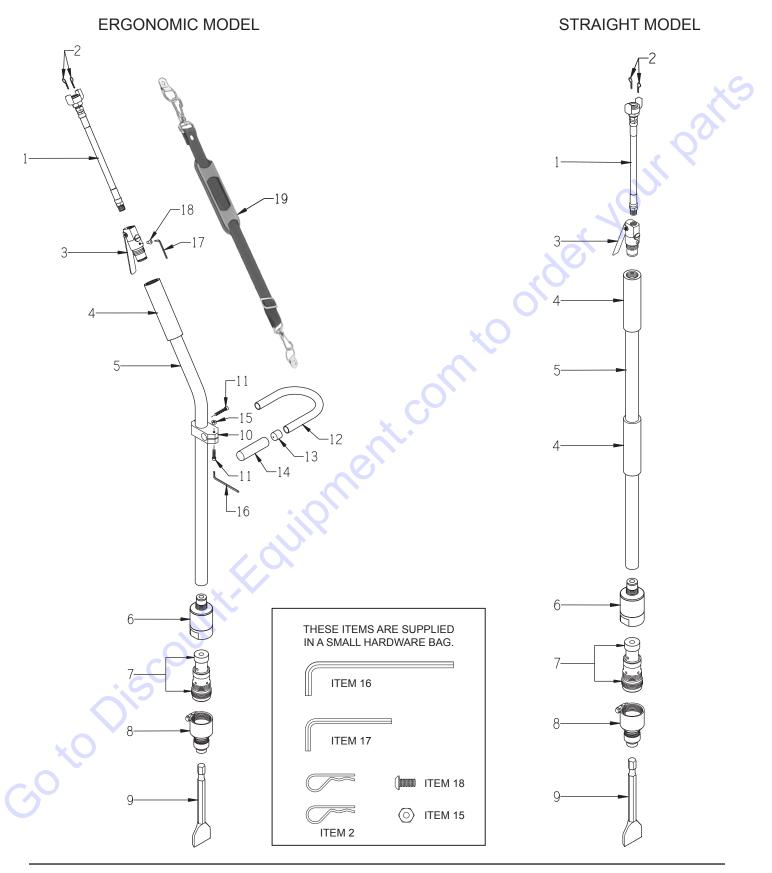
Page Number

	Safety Messages & General Instructions How To Order Replacement Parts Illustration 1: Big Stick Assemblies Illustration 2: Big Stick Sub-Assemblies Limited Equipment Warranty of Sale - Terms & Conditions	. 3 4,5 6,7
l	quipment	
	oiscountric	
C		
		Printed



Printed in USA JWA ©2012 Page 3

ILLUSTRATION 1: BIG STICK ASSEMBLIES






Printed in USA ©2012 JWA

	PARTS LISTI	NG - ILLUSTRATION 1: BIG STICK ASSEMBLIES		
ITEM #	PART #	DESCRIPTION	QTY.	
1	27025	HOSE ASSEMBLY 12", WHIP, ALR-BS	1	
2	61066	PIN, HAIR COTTER,.080" X 1-9/16"OAL	2	
3	27001	VALVE BODY ASSEMBLY, ALR-BS	1	x S
4	27026	GRIP, FOAM 1-1/2"ID X 8"L, ALR-BS	1 OR 2	
5	27005	CASING, STRAIGHT STEEL 44-1/2"	1	0
	27006	CASING, STEEL, ERGONOMIC, ALR-BS	1	R
6	27008	CYLINDER HOUSING ASSEMBLY, ALR-BS	1	
7	27028	PISTON & CYLINDER ASSEMBLY, ALR-BS		
8	27014	CHISEL HOLDER ASSY., 7/8"HEX SHANK	1	
9	27033	BS-3 CHISEL, 3" SINGLE BEVEL	1	
10	27007	CLAMP, HANDLE, ALR-BS	1	
11	10856	SCREW, SKT. HD. CAP 1/4-20 X 1-1/2	2	
12	C10588	HANDLE, U-SHAPED, ERGONOMIC ALR/BS	1	
13	C10598	CAP, BLACK VINYL 1"ID X 1"H	1	
14	61067	GRIP, FOAM 7/8"ID X 5"L	1	1
15	10015	NUT, HEX LOCK 1/4-20 ZINC	1	
16	66045	WRENCH, HEX L-KEY 3/16", LONG-ARM	1	
17	11564	WRENCH, HEX KEY 5/32 IN.	1	
18	11578	SCREW, SKT. BUTTON HD. 1/4-20 X 1/2	1	
19	24040	STRAP, SHOULDER, ALR/BS	1	
			-	1

BIG STICK CHISEL SCALER ACCESSORIES (SHOWN BELOW)				
ITEM #	PART #	DESCRIPTION	QTY.	
1	27031	BS-2 CHISEL, 2" SINGLE BEVEL	1	
2	27033	BS-3 CHISEL, 3" SINGLE BEVEL	1	
3	27034	BS-3M BLADE ADAPTER (LESS BLADE)	1	
4	27035	BS-6S SCRAPER BLADES 6"	5 PACK	
5	27037	BS-MPT CHIPPING POINT	1	

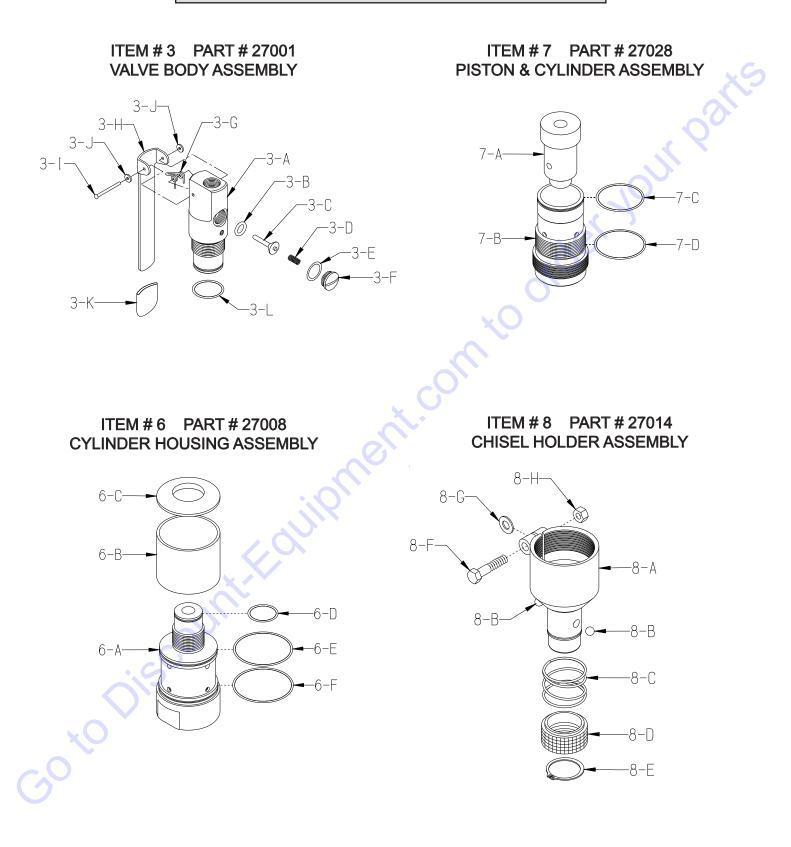
O-RING KIT - PART # 27030 (INCLUDES ALL O-RINGS)PART #O-RING SIZEQTY.270202 X 30MM2		· · · ·		
27020 2 X 30MM 2		PART #	O-RING SIZE	QTY.
		27020	2 X 30MM	2
27021 2 X 52MM 1		27021	2 X 52MM	1
27022 2 X 55MM 1	X	27022	2 X 55MM	1
27023 2 X 65MM 1		27023	2 X 65MM	1
27024 2 X 67MM 1	\sim	27024	2 X 67MM	1
27038 #205, 7/16 X11/16 VITON 1		27038	#205, 7/16 X11/16 VITON	1
27039 2 X 18MM 1		27039	2 X 18MM	1





Printed in USA JWA ©2012 Page 5

ILLUSTRATION 2: BIG STICK SUB-ASSEMBLIES





Printed in USA ©2012 JWA

S

	PA	ARTS LISTING	- ILLUSTRATION 2: BIG STICK SUB-ASSEMBLI	ES
	ITEM #	PART #	DESCRIPTION	QTY.
	3	27001	VALVE BODY ASSEMBLY, ALR-BS	1
	3-A	27002	VALVE BODY, ALR-BS	1
	3-B	27038	O-RING #205, 7/16 X11/16 VITON	1
	3-C	27003	VALVE STEM, ALR-BS	1
	3-D	C10607	SPRING, VALVE STEM, ALR-BS	1
	3-E	27039	O-RING 2X 18MM	1
	3-F	27004	RETAINER, VALVE STEM, ALR-BS	1
	3-G	C10585	SPRING, DOUBLE TORSION	1
	3-H	27027	LEVER, AIR VALVE 6-1/2"	1
	3-1	11556	RIVET, SEMI-TUBULAR OVAL HEAD 1/8 X 1-1/2	1
	3-J	11557	WASHER, RIVET 1/8 X 3/8 X 1/16THK	2
	3-K	C10569	GRIP, FLAT RED .125 X .75 X 1.5"L	1
	3-L	27020	O-RING 2 X 30MM	1
	6	27008		1
	6-A		CYLINDER HOUSING ASSEMBLY, ALR-BS	
	6-A	27009 27010	CYLINDER HOUSING MAIN BODY, ALR-BS	
	<u>6-С</u>	27010	CYLINDER HOUSING SLEEVE, ALR-BS	1
	6-C	27011	CYLINDER HOUSING CAP, ALR-BS O-RING 2 X 30MM	1
	6-E	27020	0-RING 2 X 65MM	1
	6-F	27023	0-RING 2 X 67MM	
	0-г	27024	O-RING 2 X 67 MIM	1
	7	27028	PISTON & CYLINDER ASSEMBLY, ALR-BS	1
	7-A	27013	PISTON (HAMMER), ALR-BS	1
	7-B	27012	CYLINDER, ALR-BS	1
	7-C	27021	O-RING 2 X 52MM	1
	7-D	27022	O-RING 2 X 55MM	1
	8	27014	CHISEL HOLDER ASSY., 7/8"HEX SHANK	1
	8-A	27014	CHISELHOLDER ASST., <i>THE NEX SHARK</i> CHUCK BODY, ALR-BS	1
	8-B	27013	BALL, CHROME 3/8	2
	8-C	27017	SPRING, COMP. 1.906"OD X 1.41"FL	1
	8-D	27018	COLLAR, KNURLED, BALL LOCKING	1
	8-E	27010	RETAINING RING, EXT. 1-1/2"	1
X	8-F	27019	SCREW, CAP 3/8-16 X 1-3/4, ALR-BS	
	8-G	10025	WASHER, FLAT 3/8 SAE ZINC	1
	8-H	10025	NUT, HEX LOCK 3/8-16 ZINC	1
		10010		



Search Website by Part Number Discount	Search Manual Library For Parts Manual & Lookup Part Numbers – Purchase or Request Quote	Can't Find Part or Manual? Request Help by Manufacturer, Model & Description
Equipment		Parts Order Form
		1 Nouline faile
	Search Manuals	22mgb
	Histope scale performant and period speptimetic party and some manuality in scale, per parts	NOC.
	theat	
ni Zapitrami i siya Yoni na kasarata ke tarata di katalari gani yaputanani. Na sali Ina Katalari mu Pani si Akazarata ke tarata da da Kata Alak Ying Katalari katalari Manan di Katan Rajata (Alaman) Katalari katalari padi Katana Raja (Katalari	SCOL Brand	
When Source Mades The DifferenceIII Sectors	* Vold	A(8.5.5
Printe universe interest for any posterior in the second s		Oh.
200 2004 tol tourideta for Tableta for	Sond	DateTopics
An Andrew Territory Territory Territory Territory Territory Territory	Bit: Brailforte	Api pra con ·
State Second and Areas	Packharden. Ester Part Norder/Set repared/	24:36
Char State on A and Minash Minash and Minash State of Minash		A = x*
	Examples Enter Description from Yes Are Locking For	CdPlac
		De
	21/14	Evel *

Discount-Equipment.com is your online resource for quality parts & equipment.

Florida: 561-964-4949 Outside Florida TOLL FREE: 877-690-3101

Need parts?

Click on this link: http://www.discount-equipment.com/category/5443-parts/ and choose one of the options to help get the right parts and equipment you are looking for. Please have the machine model and serial number available in order to help us get you the correct parts. If you don't find the part on the website or on one of the online manuals, please fill out the request form and one of our experienced staff members will get back to you with a quote for the right part that your machine needs.

We sell worldwide for the brands: Genie, Terex, JLG, MultiQuip, Mikasa, Essick, Whiteman, Mayco, Toro Stone, Diamond Products, Generac Magnum, Airman, Haulotte, Barreto,
Power Blanket, Nifty Lift, Atlas Copco, Chicago Pneumatic, Allmand, Miller Curber, Skyjack, Lull, Skytrak, Tsurumi, Husquvarna Target, Stow, Wacker, Sakai, Mi-T-M, Sullair, Basic, Dynapac, MBW, Weber, Bartell, Bennar Newman, Haulotte, Ditch Runner, Menegotti, Morrison, Contec, Buddy, Crown, Edco, Wyco, Bomag, Laymor, EZ Trench, Bil-Jax, F.S.
Curtis, Gehl Pavers, Heli, Honda, ICS/PowerGrit, IHI, Partner, Imer, Clipper, MMD, Koshin, Rice, CH&E, General Equipment, Amida, Coleman, NAC, Gradall, Square Shooter, Kent, Stanley, Tamco, Toku, Hatz, Kohler, Robin, Wisconsin, Northrock, Oztec, Toker TK, Rol-Air, APT, Wylie, Ingersoll Rand / Doosan, Innovatech, Con X, Ammann, Mecalac, Makinex, Smith Surface Prep,Small Line, Wanco, Yanmar