

REVISED STARTING SERIAL # 151110135

PARTS LIST MANUAL

MODEL KL14



14" DOWNCUT - CONCRETE AND ASPHALT WALK BEHIND SAW

SKU#	MODEL#	POWER OPTION
39100	KL14-7S	SUBARU GASOLINE ENGINE MODEL SP210
39200	KL14-6.5H	HONDA GASOLINE ENGINE MODEL GX200U-QXC9



PARTS FINDER Search Website Search Website Search Website Search Website







Discount-Equipment.com is your online resource for quality parts & equipment.

Florida: 561-964-4949 Outside Florida TOLL FREE: 877-690-3101

Need parts?

Click on this link: http://www.discount-equipment.com/category/5443-parts/ and choose one of the options to help get the right parts and equipment you are looking for. Please have the machine model and serial number available in order to help us get you the correct parts. If you don't find the part on the website or on one of the online manuals, please fill out the request form and one of our experienced staff members will get back to you with a quote for the right part that your machine needs.

We sell worldwide for the brands: Genie, Terex, JLG, MultiQuip, Mikasa, Essick, Whiteman, Mayco, Toro Stone, Diamond Products, Generac Magnum, Airman, Haulotte, Barreto, Power Blanket, Nifty Lift, Atlas Copco, Chicago Pneumatic, Allmand, Miller Curber, Skyjack, Lull, Skytrak, Tsurumi, Husquvarna Target, Stow, Wacker, Sakai, Mi-T-M, Sullair, Basic, Dynapac, MBW, Weber, Bartell, Bennar Newman, Haulotte, Ditch Runner, Menegotti, Morrison, Contec, Buddy, Crown, Edco, Wyco, Bomag, Laymor, EZ Trench, Bil-Jax, F.S. Curtis, Gehl Pavers, Heli, Honda, ICS/PowerGrit, IHI, Partner, Imer, Clipper, MMD, Koshin, Rice, CH&E, General Equipment, Amida, Coleman, NAC, Gradall, Square Shooter, Kent, Stanley, Tamco, Toku, Hatz, Kohler, Robin, Wisconsin, Northrock, Oztec, Toker TK, Rol-Air, APT, Wylie, Ingersoll Rand / Doosan, Innovatech, Con X, Ammann, Mecalac, Makinex, Smith Surface Prep,Small Line, Wanco, Yanmar



READ AND UNDERSTAND THE OPERATORS INSTRUCTION MANUAL THOROUGHLY BEFORE ATTEMPTING TO OPERATE THIS EQUIPMENT.

Death or serious injury could occur if this machine is used improperly.



SAFETY MESSAGES

· Safety Instructions are proceeded by a graphic alert symbol of DANGER, WARNING, or CAUTION.



Indicates an imminent hazard which, if not avoided, will result in death or serious injury.



Indicates an imminent hazard which, if not avoided, can result in death or serious injury.



Indicates hazards which, if not avoided, could result in serious injury and or damage to the equipment.

GASOLINE/PROPANE POWERED EQUIPMENT



· Engine exhaust from this product contains chemicals known to the State of California to cause cancer, birth defects or other reproductive harm.



- Gasoline is extremely flammable and poisonous. It should only be dispensed in well ventilated areas, and with a cool engine.
- Small gasoline engines produce high concentrations of carbon monoxide (CO) example: a 5 HP 4 cycle engine operation in an enclosed 100,000 cu. ft. area with only one change of air per hour is capable of providing deadly concentrations of CO in less than fifteen minutes. Five changes of air in the same area will produce noxious fumes in less than 30 minutes. Gasoline or propane powered equipment should not be used in enclosed or partially enclosed areas. Symptoms of CO poisoning include, headache, nausea, weakness, dizziness, visual problems and loss of consciousness. If symptoms occur - get into fresh air and seek medical attention immediately.

ELECTRICAL POWERED EQUIPMENT



Extreme care must be taken when operating electric models with water present: Ensure power cord is properly grounded, is attached to a Ground-Fault-Interrupter (GFI) outlet, and is undamaged.

- Check all electrical cables be sure connections are tight and cable is continuous and in good condition. Be sure cable is correctly rated for both the operating current and voltage of this equipment.
- Improper connection of the equipment-grounding conductor can result in a risk of electric shock. Check with qualified electrician or service person if there is any doubt as to whether the outlet is properly grounded. Adhere to all local codes and ordinances.
- **NOTE:** In the event of a malfunction or breakdown, grounding provides a path of least resistance for the electric current to dissipate. The motor is equipped with a grounded plug and must be connected to an outlet that is properly installed and properly grounded. DO NOT modify the plug provided on the motor. If the plug does not fit the outlet have a qualified electrician install the proper receptacle.
- Switch motor OFF before disconnecting power.

- Do not disconnect power by pulling cord. To disconnect, grasp the plug, not the cord.
- Unplug power cord at the machine when not in use and before servicing.

GENERAL INSTRUCTIONS

- Equipment should only be operated by trained personnel in good physical condition and mental health (not fatigued). The operator and maintenance personnel must be physically able to handle the bulk weight and power of this equipment.
- This is a one person tool. Maintain a safe operating distance to other personnel. It is the operators' responsibility to keep other people (workers, pedestrians, bystanders, etc.) away during operation. Block off the work area in all directions with roping, safety netting, etc. for a safe distance. Failure to do so may result in others being injured by flying debris or exposing them to harmful dust and noise.
- This equipment is intended for commercial use only.
- For the operator's safety and the safety of others, always keep all guards in place during operation.
- Never let equipment run unattended.

















 Personal Protection Equipment and proper safety attire must be worn when operating this machinery. The operator must wear approved safety equipment appropriate for the job such as hard hat and safety shoes when conditions require. Hearing protection MUST be used (operational noise levels of this equipment may exceed 85db). Eye protection MUST be worn at all times.



Keep body parts and loose clothing away from moving parts. Failure to do so could result in dismemberment or death.

- · Do not modify the machine.
- Stop motor/engine when adjusting or servicing this equipment. Maintain a safe operating distance from flammable



materials. Sparks from the cutting-action of this machine can ignite flammable materials or vapors.

DUST WARNING



Some dust created by power sanding, sawing, grinding, drilling, and other construction activities contains chemicals known to cause cancer, birth defects, or other reproductive harm. Some examples of these chemicals are:

- Lead from lead-based paints, and
- Crystalline silica from bricks and concrete and other masonry products.

Your risk of exposure to these chemicals varies depending on how often you do this type of work. To reduce your risk: work in a well ventilated area, use a dust control system, such as an industrial-style vacuum, and wear approved personal safety equipment, such as a dust/particle respirator designed to filter out microscopic particles.



PARTS LIST MANUAL

MODEL KL14

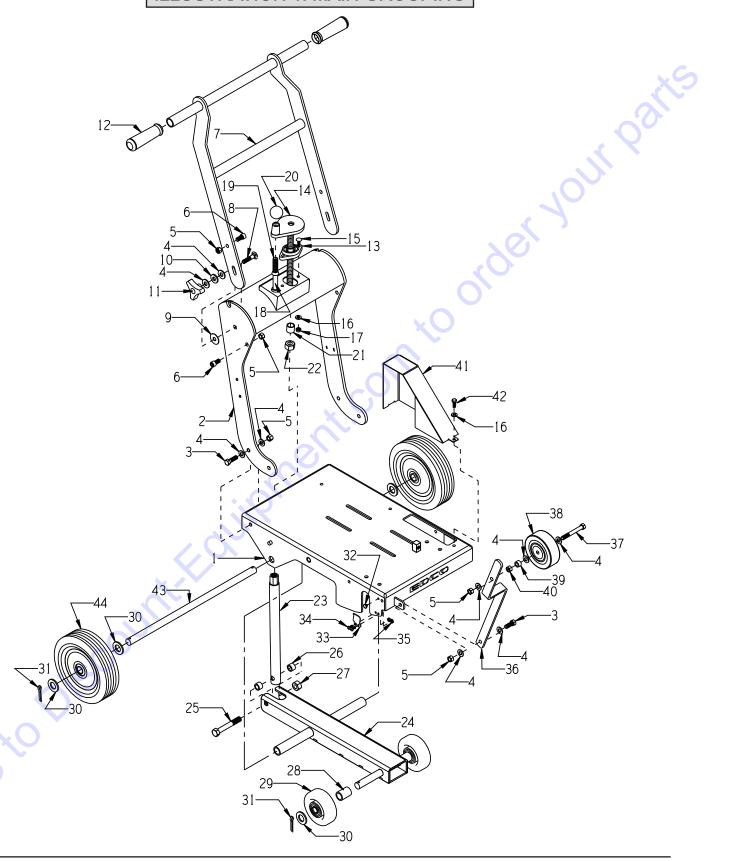
14" DOWNCUT - COMPACT WALK BEHIND SAW

TABLE OF CONTENTS

<u>Section</u>	Page Number
Safety Messages and General Instructions	2
How To Order Replacement Parts	3
Illustration 1: Main Grouping	4-5
Illustration 2: Arbor & Blade Guard Grouping	
Illustration 3: Engine & Belt Drive Grouping	
Illustration 4: Wiring Diagram	10
Decals	
Warranty	12
e in the second	
i GCOUNTE LOUIDIN	
CoxoDia	



ILLUSTRATION 1: MAIN GROUPING

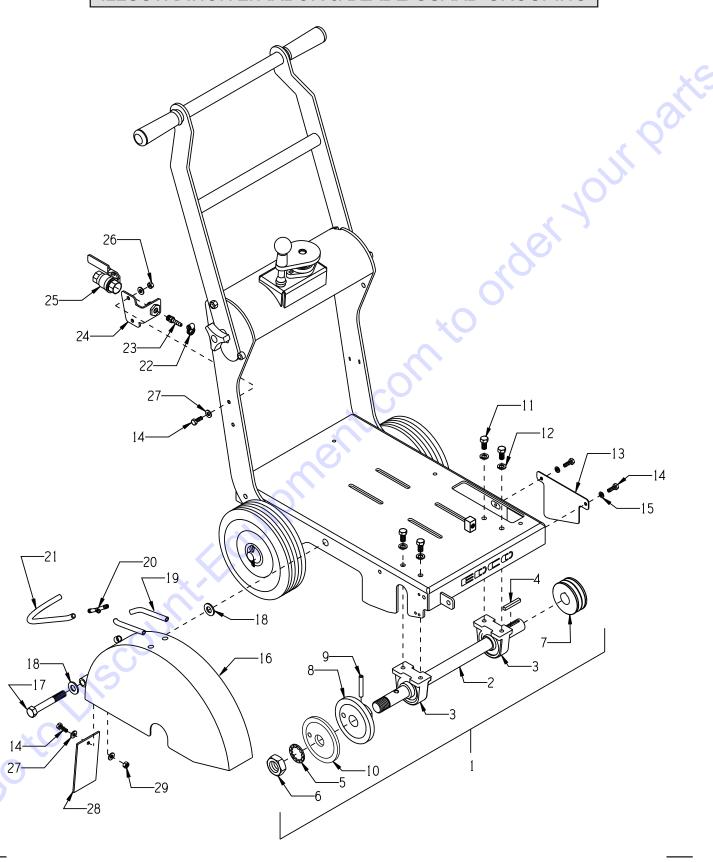




TITEM # PART # DESCRIPTION				\L 14-PL-11
1 54001 MAIN FRAME 1 2 54002 LOWER HANDLE 1 3 10021 SCREW, CAP 3/8-24 X 1 2 4 10025 WASHER, FLAT 3/8 SAE ZINC 13 4 10025 WASHER, FLAT 3/8 SAE ZINC 7 5 10152 NUT. HEX NYLON LOCK 3/8-24 ZINC 7 6 11851 SCREW, SKT. HD 3/8X24 X 3/4 S/S 4 7 54003 UPPER HANDLE 1 8 10087 BOLT. CARRIAGE 3/8-16 X 1-3/4 2 9 28133 WASHER, FLAT 13/32 X 1-1/4 X .047 2 10 56018 BUSHING, RUBBER 1" OD X 3/8" ID X 1/4 2 11 80011 KNOB, 3-PRONG W/ 3/8-16 THD. 2 12 10608 GRIP, HAND 1" MODEL AT 2 13 80009 BEARING, BALL 5/8" 2 HOLE (NO G.F.) 1 14 80006 HANDWHEEL, SMALL W/ 5/8-11 X 12 ROD 1 15 10412 BOLT, CARRIAGE 3/4-20 X 1" FULL THD. 2 16 10602 WASHER, FLAT 1/3 ASE ZINC 4 17 10861 NUT. KEPS LOCK 1/4-20 ZINC 2 18 50550 SLEEVE, BRASS 1/2" TAPERED 1 19 10411 SCREW, SKT. HD. CAP 1/2-13 X 4" ZINC 1 20 14023 KNOB, BALL 1-3/8 W/ 1/2-13 THD BLK 1 21 55010 SPACER, HANDWHEEL 5/8" ID X 3/4"L 1 22 10046 NUT. HEX 5/8-11 ZINC 1 23 54005 LINKAGE, CUT-CONTROL, KL-14 1 24 54006 FORK, KL-14 1 25 10202 SCREW, CAP 1/2-20 X 3 1 1 25 50701 WHEEL SPACER 3/4 SAE ZINC 1 26 54022 FORK LINKAGE SPACER 2 27 10205 NUT. HEX 5/8-11 ZINC 1 28 54005 FORK, KL-14 1 29 10306 PORK, KL-14 1 31 10306 PORK, KL-14 1 32 4 54006 FORK, KL-14 1 33 54007 CLIP, BLADE GRADER 3/4 SAE ZINC 1 34 10306 PORK, KL-14 1 35 10202 SCREW, CAP 1/2-20 X 3 1 1 35 54007 CLIP, BLADE GUARD RETAINING 1 36 54008 GUIDE BAR, KL-14 1 37 10865 SCREW, CAP 1/2-20 X 3 1 1 37 10865 SCREW, CAP 1/2-20 X 3 1 1 38 50009 WASHER, FLAT 3/4 SAE ZINC 1 39 54007 CLIP, BLADE GUARD RETAINING 1 30 10009 WASHER, FLAT 3/4 SAE ZINC 1 31 10306 PIN, COTTER 3/16 X 1-1/2 4 34 10830 SCREW, MACHINE PPH 10-32 X 1/2 4 35 10832 NUT, KEPS LOCK 10-32 ZINC 4 36 54008 GUIDE BAR, KL-14 1 37 10865 SCREW, CAP 1/4-20 X 3/8 DORE 1 38 10011 SPACER, STEEL 5/800 X 3/810 X 3/81 1 40 10058 NUT, HEX LOCK 3/2-24 X 3 1 39 10011 SPACER, STEEL 5/800 X 3/810 X 3/81 1 40 10058 NUT, HEX LOCK 3/2-24 X 3 1 41 10018 SCREW, CAP 1/4-20 X 3/4 UN Y Y LON PATCH 1 41 54009 BELT GUARDA, KL-14 1 42 10018 SCREW, CAP 1/4-20 X 3/4 UN Y Y LON PATCH 1	PARTS LISTING - ILLUSTRATION 1 : MAIN GROUPING			
2 54002 LOWER HANDLE 3 10021 SCREW, CAP 3/8-24 X 1 2 4 10025 WASHER, FLAT 3/8 SAE ZINC 5 10152 NUT, HEX NYLON LOCK 3/8-24 ZINC 6 11851 SCREW, SKT, HD 3/8/X24 X 3/4 S/S 7 54003 UPPER HANDLE 8 10087 BOLT, CARRIAGE 3/8-16 X 1-3/4 2 2 28133 WASHER, FLAT 13/32 X 1-1/4 X .047 10 56018 BUSHING, RUBBER 1' OD X 3/8' 10 X 1/4 2 1 10 56018 BUSHING, RUBBER 1' OD X 3/8' 10 X 1/4 2 1 10 56018 BUSHING, RUBBER 1' OD X 3/8' 10 X 1/4 2 1 10 80011 KNOB, 3-PRONG W/ 3/8-16 THD. 2 1 10 10 10 10 10 10 10 10 10 10 10 10 1	ITEM#	PART#	DESCRIPTION	QTY.
3 10021 SCREW, CAP 3/8-24 X 1 2 4 10025 WASHER, FLAT 3/8 SAE ZINC 13 5 10152 NUT, HEX NYLON LOCK 3/8-24 ZINC 7 6 11881 SCREW, SKT. HD 3/8/24 X 3/4 S/S 4 7 54003 UPPER HANDLE 1 8 10087 BOLT, CARRIAGE 3/8-16 X 1-3/4 2 9 28133 WASHER, FLAT 13/32 X 1-1/4 X .047 2 10 56018 BUSHING, RUBBER 1" OD X 3/8" ID X 1/4 2 11 80011 KNOB, 3-PRONG W/ 3/8-16 HD. 2 12 10608 GRIP, HAND 1" MODEL AT 2 13 80009 BEARING, BALL 5/8" 2 HOLE (NO G.F.) 1 14 80008 HANDWHEEL, SMALL W/ 5/8-11 X 12 ROD 1 15 10412 BOLT, CARRIAGE 1/4-20 X 1" FULL THD. 2 16 10602 WASHER, FLAT 1/4 SAE ZINC 4 17 10861 NUT, KEPS LOCK 1/4-20 ZINC 2 18 50550 SLEEVE, BRASS 1/2" TAPERED 1 19 10411 SCREW, SKT HD. CAP 1/2-13 X 4" ZINC 1 20 14023 KNOB, BALL 1-3/8 W/ 1/2-13 THD BLK 1 21 55010 SPACER, HANDWHEEL 5/8" ID X 3/4" L 1 22 10046 NUT, HEX 5/8-11 ZINC 1 22 10046 NUT, HEX 5/8-11 ZINC 1 23 54005 LINKAGE, CUT-CONTROL, KL-14 1 24 54006 FORK, KL-14 1 25 5010 SPACER, HANDWHEEL 5/8" ID X 3/4" L 1 25 5020 SCREW, CAP 1/2-20 X 3 1 1 26 54022 FORK LINKAGE, CUT-CONTROL, KL-14 1 1 26 54022 FORK LINKAGE, SPACER 2 27 10205 NUT, HEX S/8-11 ZINC 1 28 54022 FORK LINKAGE, SPACER 2 29 52001 WHEEL 4 X 1-1/2 X 3/4" BR. ALUM/RUB 2 30 10009 WASHER, FLAT 3/8 SAE ZINC 1 31 10306 PIN, COTTER 3/4 SAE ZINC 1 32 54005 LINKAGE, SPACER 2 34 42127 RIVET, NYLON PUSH-IN PANEL 1 35 54007 CLIP, BLAD GRAD RETAINING 1 36 54022 FORK LINKAGE SPACER 2 37 10205 NUT, HEX BOCK 11/2-20 ZINC 1 38 54007 CLIP, BLAD GRAD RETAINING 1 39 10011 SPACER, SALE SINC 1 39 54008 GUIDE BAR, KL-14 1 37 10885 SCREW, CAP 1/2-20 ZINC 1 39 54008 GUIDE BAR, KL-14 1 37 10885 SCREW, CAP 1/2-20 ZINC 1 39 54008 GUIDE BAR, KL-14 1 37 10885 SCREW, CAP 1/2-20 ZINC 1 39 54009 BEAR SCREW, CAP 1/2-20 ZINC 1 30 10009 BEAR SCREW, CAP 1/2-20 ZINC 1 31 10306 PIN, COTTER 3/4 SAE ZINC 1 31 10306 PIN, COTTER 3/4 SAE ZINC 1 32 54007 CLIP, BLAD GUIDE BAR, KL-14 1 37 10885 SCREW, CAP 1/2-20 ZINC 1 38 54007 CLIP, BLAD GUIDE BAR, KL-14 1 39 10011 SPACER, STEEL 5/800 X 3/810 X 3/8T 1 40 10058 NUT, HER SCREW, CAP 1/4-20 X 3/4 NUT, ON PATCH 1 41 54009 BELT	1	54001	MAIN FRAME	1
4 10025 WASHER, FLAT 3/8 SAE ZINC 7 5 10152 NUT, HEX NYLON LOCK 3/8-24 ZINC 7 6 11851 SCREW, SKT, HD 3/8X24 X 3/4 S/S 4 7 54003 UPPER HANDLE 11 8 10087 BOLT, CARRIAGE 3/8-16 X 1-3/4 2 9 28133 WASHER, FLAT 13/32 X 1-1/4 X .047 2 10 56018 BUSHING, RUBBER 1" OD X 3/8" ID X 1/4 2 11 80011 KNOB, 3-PRONG W/ 3/8-16 THD. 2 11 80011 KNOB, 3-PRONG W/ 3/8-16 THD. 2 12 10608 GRIP, HAND 1" MODEL AT 2 13 80009 BEARING, BALL 5/8" 2 HOLE (NO G.F.) 1 14 80008 HANDWHEEL, SMALL W/ 5/8-11 X 12 ROD 1 15 10412 BOLT, CARRIAGE 1/4-20 X 1" FULL THD. 2 16 10602 WASHER, FLAT 1/4 SAE ZINC 4 17 10861 NUT, KEPS LOCK 1/4-20 ZINC 2 18 50550 SLEEVE, BRASS 1/2" TAPERED 1 19 10411 SCREW, SKT HD. CAP 1/2-13 X 4" ZINC 1 20 14023 KNOB, BALL 1-3/8 W 1/2-13 THD BLK 1 21 55010 SPACER, HANDWHEEL 5/8" ID X 3/4" L 1 22 10046 NUT, HEX 5/8-11 ZINC 1 23 54005 LINKAGE, CUT-CONTROL, KL-14 1 25 10202 SCREW, CAP 1/2-20 X 3 26 54022 FORK LINKAGE SPACER 2 27 10205 SULT, HAY SINCH 4 SAE ZINC 1 28 54023 FORK IL-14 1 29 52011 WHEEL 4 X 1-1/2 X 3/4" BRG A LUM/RUB 2 29 52001 WHEEL 4 X 1-1/2 X 3/4" BRG A LUM/RUB 2 29 52001 WHEEL 4 X 1-1/2 X 3/4" BRG A LUM/RUB 2 30 10009 WASHER, FLAT 3/4 SAE ZINC 1 31 10306 FORK WHEEL SPACER 3/4 X 1-3/8 2 32 42127 RIVET, NUT HAY SAE ZINC 1 31 10306 PIN, COTTER 3/4 SAE ZINC 1 32 54005 LINKAGE, CUT-CONTROL, KL-14 1 33 54005 LINKAGE, CUT-CONTROL, KL-14 1 34 54006 FORK KL-14 1 35 FORK WHEEL SPACER 3/4 X 1-3/8 2 36 54002 FORK WHEEL SPACER 3/4 X 1-3/8 2 37 10205 NUT, HEX LOCK 1/2-20 ZINC 1 38 54005 LINKAGE SPACER 2 39 52001 WHEEL 4 X 1-1/2 X 3/4" BRG ALUM/RUB 2 30 10009 WASHER, FLAT 3/4 SAE ZINC 6 31 10306 PIN, COTTER 3/16 X 1-1/2 33 54007 CUP, BLADG GUARD RETAINING 1 34 10330 FORK WHEEL SPACER 3/4 X 1-3/8 3 35 40007 CUP, BLADG GUARD RETAINING 1 36 54008 GUIDE BAR, KL-14 1 37 10885 SCREW, CAP 3/8-24 W NYLON PATCH 1 40 10056 NUT, HEX LOCK 3/2-24 W NYLON PATCH 1 41 54008 BARCH ALL A X 1-1/2 X 3/4" BRG ALUM/RUB 1 42 10018 SCREW, CAP 1/4-20 X 3/4	2	54002	LOWER HANDLE	1
5 10152 NUT, HEX NYLON LOCK 3/8-24 ZINC 7 6 11851 SCREW, SKT. HD 3/8X24 X 3/4 S/S 4 7 54003 UPPER HANDLE 11 8 10087 BOLT, CARRIAGE 3/8-16 X 1-3/4 2 9 28133 WASHER, FLAT 13/32 X 1-1/4 X .047 2 10 56018 BUSHING, RUBBER 1" OD X 3/8" ID X 1/4 2 11 80011 KNOB, 3-PRONG W/3/8-16 THD. 2 12 10608 GRIP, HAND 1" MODELAT 2 13 80009 BEARING, BALL 5/8" 2 HOLE (NO G.F.) 1 14 80008 HANDWHEEL, SMALL W/5/8-11 X 12 ROD 1 15 10412 BOLT, CARRIAGE 1/4-20 X 1" FULL THD. 2 16 10602 WASHER, FLAT 1/4 SAE ZINC 4 17 10861 NUT, KEPS LOCK 1/4-20 ZINC 2 18 50550 SLEEVE, BRASS 1/2" TAPERED 1 19 10411 SCREW, SKT HD. CAP 1/2-13 X 4" ZINC 1 20 14023 KNOB, BALL 1-3/8 W/ 1/2-13 THD BLK 1 21 55010 SPACER, HANDWHEEL 5/8"ID X 3/4"L 1 22 10046 NUT, HEX 5/8-11 ZINC 1 23 54005 LINKAGE, CUT-CONTROL, KL-14 1 24 54006 FORK, KL-14 1 25 10202 SCREW, CAP 1/2-20 X 3 1 26 54022 FORK LINKAGE SPACER 2 27 10205 NUT, HEX S/B-ACER 3/4 X 1-3/8 2 29 52001 WHEEL 4 X 1-1/2 X 3/4" BRG. ALUMRUB 2 20 10306 PIN, COTTER 3/16 X 1-1/2 4 32 42127 RIVET, NINC 6 31 10306 PIN, COTTER 3/16 X 1-1/2 4 35 10832 NUT, KEPS LOCK 10-32 ZINC 1 36 54003 FORK WHEEL SPACER 3/4 X 1-3/8 2 37 10855 SCREW, CAP 1/2-20 X 3 1 1 38 54007 CLIP, BLADE GUARD RETAINING 1 39 10011 SPACER, MACHINE PIP 10-32 X 1/2 30 10009 WASHER, FLAT 3/4 SAE ZINC 1 31 10306 PIN, COTTER 3/16 X 1-1/2 4 35 10832 NUT, KEPS LOCK 10-32 ZINC 4 36 54003 FORK WHEEL SPACER 3/4 X 1-3/8 2 37 10855 SCREW, CAP 1/2-20 X 3 1 1 38 54007 CLIP, BLADE GUARD RETAINING 1 39 10011 SPACER, STEEL S/BORD X 3/8" DN 3/8" 1 1 30 54007 CLIP, BLADE GUARD RETAINING 1 31 10850 SCREW, CAP 3/6-24 X 3 1 1 36 54008 GUIDE BAR, KL-14 1 1 37 10885 SCREW, CAP 3/6-24 X 3 1 1 38 54007 CLIP, BLADE GUARD RETAINING 1 1 39 10011 SPACER, STEEL S/BOD X 3/8" DN 3/8" DN 1 1 40 10056 NUT, HEX LOCK 1/2-20 X3/4 BD X 3/8" BORE 1 1 41 54009 BELT GUARD, KL-14 1 1 42 10018 SCREW, CAP 1/4-20 X 3/4	3	10021	SCREW, CAP 3/8-24 X 1	2
6 11851 SCREW, SKT. HD 3/8X24 X 3/4 S/S 7 54003 UPPER HANDLE 8 10087 BOLT, CARRIAGE 3/8-16 X 1-3/4 2 9 28133 WASHER, FLAT 13/32 X 1-1/4 X .047 2 10 56018 BUSHING, RUBBER 1" OD X 3/8" ID X 1/4 2 11 80011 KNOB, 3-PRONG W/ 3/8-16 THD. 2 12 10608 GRIP, HAND 1" MODEL AT 2 13 80009 BEARING, BALL 5/8" 2 HOLE (NO G.F.) 1 4 80008 HANDWHEEL, SMALL W/ 5/8-11 X 12 ROD 1 5 10412 BOLT, CARRIAGE 1/4-20 X 1" FULL THD. 2 16 10602 WASHER, FLAT 1/4 SAE ZINC 4 17 10861 NUT, KEPS LOCK 1/4-20 ZINC 2 19 10411 SCREW, SKT HD. CAP 1/2-13 X 4" ZINC 1 19 10411 SCREW, SKT HD. CAP 1/2-13 X 4" ZINC 2 1 10046 NUT, HEX 5/8-11 ZINC 2 1 10046 NUT, HEX 5/8-11 ZINC 3 54005 LINKAGE, CUT-CONTROL, KL-14 2 5 10202 SCREW, CAP 1/2-20 X 3 1 1 26 54022 FORK WHEEL SPACER 2 7 10205 NUT, HEX LOCK 1/4-20 ZINC 2 8 54023 FORK WHEEL 5/8-10 X 3/4" 1 2 9 52001 WHEEL 4 X 1-1/2 X 3/4" BRG. A 1 LUMRUB 3 50000 NUT, HEX 5/8-11 ZINC 4 1 1 1 1 1 1 1 1 1 1 1 1 1 1 1 1 1 1 1	4	10025	WASHER, FLAT 3/8 SAE ZINC	13
7 54003 UPPER HANDLE 8 10087 BOLT, CARRIAGE 3/8-16 X 1-3/4 2 28133 WASHER, FLAT 13/32 X 1-1/4 X .047 2 10 56018 BUSHING, RUBBER 1" OD X 3/8" ID X 1/4 2 11 80011 KNOB, 3-PRONG W/ 3/8-16 THD. 2 12 10608 GRIP, HAND 1" MODEL AT 2 13 80009 BEARING, BALL 5/8" 2 HOLE (NO G.F.) 1 4 80008 HANDWHEEL, SMALL W/ 5/8-11 X 12 ROD 1 5 10412 BOLT, CARRIAGE 1/4-20 X 1" FULL THD. 2 16 10602 WASHER, FLAT 1/4 SAE ZINC 4 17 10861 NUT, KEPS LOCK 1/4-20 ZINC 1 8 50550 SLEEVE, BRASS 1/2" TAPERED 1 1 1 1 2 1 4 20 X 1" FULL THD. 2 1 1 4 20 X 1 SPENDER 1 1 1 1 1 1 1 1 1 1 1 1 1 1 1 1 1 1 1	5	10152	NUT, HEX NYLON LOCK 3/8-24 ZINC	7
8 10087 BOLT, CARRIAGE 3/8-16 X 1-3/4 2 9 28133 WASHER, FLAT 13/32 X 1-1/4 X .047 2 10 56018 BUSHING, RUBBER 1" OD X 3/8" ID X 1/4 2 11 80011 KNOB, 3-PRONG W 3/8-16 THD. 2 12 10608 GRIP, HAND 1" MODEL AT 2 13 80009 BEARING, BALL 5/8" 2 HOLE (NO G.F.) 1 14 80008 HANDWHEEL, SMALL W/ 5/8-11 X 12 ROD 1 15 10412 BOLT, CARRIAGE 1/4-20 X 1" FULL THD. 2 16 10602 WASHER, FLAT 1/4 SAE ZINC 4 17 10861 NUT, KEPS LOCK 1/4-20 ZINC 2 18 50950 SLEEVE, BRASS 1/2" TAPERED 1 19 10411 SCREW, SKT HD. CAP 1/2-13 X 4" ZINC 1 20 14023 KNOB, BALL 1-3/8 W/ 1/2-13 THD BLK 1 21 55010 SPACER, HANDWHEEL 5/8" ID X 3/4" L 1 22 10046 NUT, HEX 5/8-11 ZINC 1 23 54005 LINKAGE, CUT-CONTROL, KL-14 1 24 54006 FORK, KL-14 1 25 10202 SCREW, CAP 1/2-20 X 3 1 26 54022 FORK UHKAGE, SPACER 2 27 10205 NUT, HEX 5/8-11 ZINC 1 30 10009 WASHER, FLAT 3/4 SAE ZINC 1 31 10306 PIN, COTTER 3/4 SAE ZINC 1 32 42127 RIVET, NYLOR VICE 1-12 X 3/4" BR. 2 33 54007 CLIP, BLOCK 1/2-20 ZINC 1 34 10330 SCREW, CAP 1/2-20 X 3 1 35 10832 FORK WHEEL SPACER 3/4 X 1-3/8 2 39 52001 WHEEL 4 X 1-1/2 X 3/4" BRG. ALUM/RUB 2 30 10009 WASHER, FLAT 3/4 SAE ZINC 6 31 10306 PIN, COTTER 3/16 X 1-1/2 4 33 54007 CLIP, BLADE GUARD RETAINING 1 34 10830 SCREW, MACHINE PPH 10-32 X 1/2 4 35 10832 NUT, KEPS LOCK 10-32 ZINC 4 36 54008 GUIDE BAR, KL-14 1 37 10885 SCREW, CAP 3/8-24 X 3 1 38 50024 WHEEL 4 X 1-3/8 X 3/8" BORE 1 39 10011 SPACER, STEEL 5/80D X 3/81D X 3/8T 1 40 10058 NUT, HEX LOCK 18-24 X 1/4 NVLON PATCH 1 41 54009 BELT GUARD, KL-14 1 42 10018 SCREW, CAP 1/4-20 X 3/4	6	11851	SCREW, SKT. HD 3/8X24 X 3/4 S/S	4
9 28133 WASHER, FLAT 13/32 X 1-1/4 X .047 10 56018 BUSHING, RUBBER 1" OD X 3/8" ID X 1/4 2 11 80011 KNOB, 3-PRONG W/ 3/8-16 THD. 2 12 10608 GRIP, HAND 1" MODEL AT 2 13 80009 BEARING, BALL 5/8" 2 HOLE (NO G.F.) 1 4 80008 HANDWHEEL, SMALL W/ 5/8-11 X 12 ROD 1 5 10412 BOLT, CARRIAGE 1/4-20 X 1" FULL THD. 2 16 10602 WASHER, FLAT 1/4 SAE ZINC 1 7 10861 NUT, KEPS LOCK 1/4-20 ZINC 2 18 50550 SLEEVE, BRASS 1/2" TAPERED 1 19 10411 SCREW, SKT HD. CAP 1/2-13 X 4" ZINC 2 1 4023 KNOB, BALL 1-3/8 W/ 1/2-13 THD BLK 2 1 55010 SPACER, HANDWHEEL 5/8"ID X 3/4" L 2 1 10046 NUT, HEX 5/8-11 ZINC 2 1 54005 LINKAGE, CUT-CONTROL, KL-14 2 5 10202 SCREW, CAP 1/2-20 X 3 2 6 54022 FORK LINKAGE SPACER 2 7 10205 NUT, HEX LOCK 1/2-20 ZINC 3 54003 FORK WHEEL SPACER 3/4 X 1-3/8 2 9 52011 WHEEL 4 X 1-1/2 X 3/4" BRG. ALUM/RUB 3 54007 CLIP, BLADE GUARD RETAINING 3 1 10306 PIN, COTTER 3/16 X 1-1/2 3 54008 GUINE AT 3/16 X 1-1/2 3 54008 CLIP, BLADE GUARD RETAINING 3 1 10306 PIN, COTTER 3/16 X 1-1/2 4 4 2127 RIVET, NYLON PUSH-IN PANEL 3 10830 SCREW, MACHINE PPH 10-32 X 1/2 4 10830 SCREW, MACHINE PPH 10-32 X 1/2 4 10830 SCREW, CAP 3/8-24 X 3 3 10058 NUT, HEX LOCK 3/8-24 W/ NYLON PATCH 4 54009 BELT GUARD, KL-14 4 54009 BELT GUARD, KL-14 4 54009 BELT GUARD, KL-14	7	54003	UPPER HANDLE	1
10	8	10087	BOLT, CARRIAGE 3/8-16 X 1-3/4	2
11 80011 KNOB, 3-PRONG W/ 3/8-16 THD. 2 12 10608 GRIP, HAND 1" MODEL AT 2 13 80009 BEARING, BALL 5/8" 2 HOLE (NO G.F.) 1 14 80008 HANDWHEEL, SMALL W/ 5/8-11 X 12 ROD 1 15 10412 BOLT, CARRIAGE 1/4-20 X 1" FULL THD. 2 16 10602 WASHER, FLAT 1/4 SAE ZINC 4 17 10861 NUT, KEPS LOCK 1/4-20 ZINC 2 18 50550 SLEEVE, BRASS 1/2" TAPPERED 1 19 10411 SCREW, SKT HD. CAP 1/2-13 X 4" ZINC 1 20 14023 KNOB, BALL 1-3/8 W/ 1/2-13 THD BLK 1 21 55010 SPACER, HANDWHEEL 5/8"ID X 3/4"L 1 21 55010 SPACER, HANDWHEEL 5/8"ID X 3/4"L 1 22 10046 NUT, HEX 5/8-11 ZINC 1 23 54005 LINKAGE, CUT-CONTROL, KL-14 1 24 54006 FORK, KL-14 1 25 10202 SCREW, CAP 1/2-20 X 3 1	9	28133	WASHER, FLAT 13/32 X 1-1/4 X .047	2
12 10608 GRIP, HAND 1" MODEL AT 2 13 80009 BEARING, BALL 5/8" 2 HOLE (NO G.F.) 1 14 80008 HANDWHEEL, SMALL W/5/8-11 X 12 ROD 1 15 10412 BOLT, CARRIAGE 1/4-20 X 1" FULL THD. 2 16 10602 WASHER, FLAT 1/4 SAE ZINC 4 17 10861 NUT, KEPS LOCK 1/4-20 ZINC 2 18 50550 SLEEVE, BRASS 1/2" TAPERED 1 19 10411 SCREW, SKT HD. CAP 1/2-13 X 4" ZINC 1 20 14023 KNOB, BALL 1-3/8 W/ 1/2-13 THD BLK 1 21 55010 SPACER, HANDWHEEL 5/8"ID X 3/4"L 1 22 10046 NUT, HEX 5/8-11 ZINC 1 23 54005 LINKAGE, CUT-CONTROL, KL-14 1 24 54006 FORK, KL-14 1 25 10202 SCREW, CAP 1/2-20 X 3 1 26 54022 FORK LINKAGE SPACER 2 27 10205 NUT, HEX LOCK 1/2-20 ZINC 1 28	10	56018	BUSHING, RUBBER 1" OD X 3/8" ID X 1/4	2
13 80009 BEARING, BALL 5/8" 2 HOLE (NO G.F.) 1 14 80008 HANDWHEEL, SMALL W/ 5/8-11 X 12 ROD 1 15 10412 BOLT, CARRIAGE 1/4-20 X 1" FULL THD. 2 16 10602 WASHER, FLAT 1/4 SAE ZINC 4 17 10861 NUT, KEPS LOCK 1/4-20 ZINC 2 18 50550 SLEEVE, BRASS 1/2" TAPERED 1 19 10411 SCREW, SKT HD. CAP 1/2-13 X 4" ZINC 1 20 14023 KNOB, BALL 1-3/8 W/ 1/2-13 THD BLK 1 21 55010 SPACER, HANDWHEEL 5/8"ID X 3/4" L 1 22 10046 NUT, HEX 5/8-11 ZINC 1 23 54005 LINKAGE, CUT-CONTROL, KL-14 1 24 54006 FORK, K.I-14 1 25 10202 SCREW, CAP 1/2-20 X 3 1 26 54022 FORK LINKAGE SPACER 2 27 10205 NUT, HEX LOCK 1/2-20 ZINC 1 28 54023 FORK WHEEL SPACER 3/4 x 1-3/8 2 29 52001 WHEEL 4 X 1-1/12 X 3/4"SRG, ALUM/RUB 2	11	80011	KNOB, 3-PRONG W/ 3/8-16 THD.	2
14 80008 HANDWHEEL, SMALL W/ 5/8-11 X 12 ROD 1 15 10412 BOLT, CARRIAGE 1/4-20 X 1" FULL THD. 2 16 10602 WASHER, FLAT 1/4 SAE ZINC 4 17 10861 NUT, KEPS LOCK 1/4-20 ZINC 2 18 50550 SLEEVE, BRASS 1/2" TAPERED 1 19 10411 SCREW, SKT HD. CAP 1/2-13 X 4" ZINC 1 20 14023 KNOB, BALL 1-3/8 W/ 1/2-13 THD BLK 1 21 55010 SPACER, HANDWHEEL 5/8"ID X 3/4"L 1 22 10046 NUT, HEX 5/8-11 ZINC 1 23 54005 LINKAGE, CUT-CONTROL, KL-14 1 24 54006 FORK, KL-14 1 25 10202 SCREW, CAP 1/2-20 X 3 1 26 54022 FORK LINKAGE SPACER 2 27 10205 NUT, HEX LOCK 1/2-20 ZINC 1 28 54023 FORK WHEEL SPACER 3/4 x 1-3/8 2 29 52001 WHEEL 4 X 1-1/2 X 3/4"BRG, ALUM/RUB 2 30<	12	10608	GRIP, HAND 1" MODEL AT	2
15 10412 BOLT, CARRIAGE 1/4-20 X 1" FULL THD. 2 16 10602 WASHER, FLAT 1/4 SAE ZINC 4 17 10861 NUT, KEPS LOCK 1/4-20 ZINC 2 18 50550 SLEEVE, BRASS 1/2" TAPERED 1 19 10411 SCREW, SKT HD. CAP 1/2-13 X 4" ZINC 1 20 14023 KNOB, BALL 1-3/8 W/ 1/2-13 THD BLK 1 21 55010 SPACER, HANDWHEEL 5/8"ID X 3/4"L 1 22 10046 NUT, HEX 5/8-11 ZINC 1 23 54005 LINKAGE, CUT-CONTROL, KL-14 1 24 54006 FORK, KL-14 1 25 10202 SCREW, CAP 1/2-20 X 3 1 26 54022 FORK LINKAGE SPACER 2 27 10205 NUT, HEX LOCK 1/2-20 ZINC 1 28 54023 FORK WHEEL SPACER 3/4 x 1-3/8 2 29 52001 WHEEL 4 X 1-1/2 X 3/4"BRG. ALUM/RUB 2 30 10009 WASHER, FLAT 3/4 SAE ZINC 6 31	13	80009	BEARING, BALL 5/8" 2 HOLE (NO G.F.)	1
16 10602 WASHER, FLAT 1/4 SAE ZINC 4 17 10861 NUT, KEPS LOCK 1/4-20 ZINC 2 18 50550 SLEEVE, BRASS 1/2" TAPERED 1 19 10411 SCREW, SKT HD. CAP 1/2-13 X 4" ZINC 1 20 14023 KNOB, BALL 1-3/8 W/ 1/2-13 THD BLK 1 21 55010 SPACER, HANDWHEEL 5/8"ID X 3/4"L 1 22 10046 NUT, HEX 5/8-11 ZINC 1 23 54005 LINKAGE, CUT-CONTROL, KL-14 1 24 54006 FORK, KL-14 1 25 10202 SCREW, CAP 1/2-20 X 3 1 26 54022 FORK LINKAGE SPACER 2 27 10205 NUT, HEX LOCK 1/2-20 ZINC 1 28 54023 FORK WHEEL SPACER 3/4 x 1-3/8 2 29 52001 WHEEL 4 X 1-1/2 X 3/4"BG. ALUM/RUB 2 30 10009 WASHER, FLAT 3/4 SAE ZINC 6 31 10306 PIN, COTTER 3/6 X 1-1/2 4 32 42127 </td <td>14</td> <td>80008</td> <td>HANDWHEEL, SMALL W/ 5/8-11 X 12 ROD</td> <td>1</td>	14	80008	HANDWHEEL, SMALL W/ 5/8-11 X 12 ROD	1
17 10861 NUT, KEPS LOCK 1/4-20 ZINC 2 18 50550 SLEEVE, BRASS 1/2" TAPERED 1 19 10411 SCREW, SKT HD. CAP 1/2-13 X 4" ZINC 1 20 14023 KNOB, BALL 1-3/8 W/ 1/2-13 THD BLK 1 21 55010 SPACER, HANDWHEEL 5/8"ID X 3/4"L 1 22 10046 NUT, HEX 5/8-11 ZINC 1 23 54005 LINKAGE, CUT-CONTROL, KL-14 1 24 54006 FORK, KL-14 1 25 10202 SCREW, CAP 1/2-20 X 3 1 26 54022 FORK LINKAGE SPACER 2 27 10205 NUT, HEX LOCK 1/2-20 ZINC 1 28 54023 FORK WHEEL SPACER 3/4 X 1-3/8 2 29 52001 WHEEL 4 X 1-1/2 X 3/4"BG. ALUM/RUB 2 30 10009 WASHER, FLAT 3/4 SAE ZINC 6 31 10306 PIN, COTTER 3/46 X 1-1/2 4 32 42127 RIVET, NYLON PUSH-IN PANEL 1 33 54007	15	10412	BOLT, CARRIAGE 1/4-20 X 1" FULL THD.	2
18 50550 SLEEVE, BRASS 1/2" TAPERED 1 19 10411 SCREW, SKT HD. CAP 1/2-13 X 4" ZINC 1 20 14023 KNOB, BALL 1-3/8 W/ 1/2-13 THD BLK 1 21 55010 SPACER, HANDWHEEL 5/6"ID X 3/4"L 1 22 10046 NUT, HEX 5/8-11 ZINC 1 23 54005 LINKAGE, CUT-CONTROL, KL-14 1 24 54006 FORK, KL-14 1 25 10202 SCREW, CAP 1/2-20 X 3 1 26 54022 FORK LINKAGE SPACER 2 27 10205 NUT, HEX LOCK 1/2-20 ZINC 1 28 54023 FORK WHEEL SPACER 3/4 x 1-3/8 2 29 52001 WHEEL 4 X 1-1/2 X 3/4"BRG. ALUM/RUB 2 30 10009 WASHER, FLAT 3/4 SAE ZINC 6 31 10306 PIN, COTTER 3/16 X 1-1/2 4 32 42127 RIVET, NYLON PUSH-IN PANEL 1 33 54007 CLIP, BLADE GUARD RETAINING 1 34 108	16	10602	WASHER, FLAT 1/4 SAE ZINC	4
19 10411 SCREW, SKT HD. CAP 1/2-13 X 4" ZINC 1 20 14023 KNOB, BALL 1-3/8 W/ 1/2-13 THD BLK 1 21 55010 SPACER, HANDWHEEL 5/8"ID X 3/4"L 1 22 10046 NUT, HEX 5/8-11 ZINC 1 23 54005 LINKAGE, CUT-CONTROL, KL-14 1 24 54006 FORK, KL-14 1 25 10202 SCREW, CAP 1/2-20 X 3 1 26 54022 FORK LINKAGE SPACER 2 27 10205 NUT, HEX LOCK 1/2-20 ZINC 1 28 54023 FORK WHEEL SPACER 3/4 x 1-3/8 2 29 52001 WHEEL 4 X 1-1/2 X 3/4"BRG. ALUW/RUB 2 30 10009 WASHER, FLAT 3/4 SAE ZINC 6 31 10306 PIN, COTTER 3/16 X 1-1/2 4 32 42127 RIVET, NYLON PUSH-IN PANEL 1 33 54007 CLIP, BLADE GUARD RETAINING 1 34 10830 SCREW, MACHINE PPH 10-32 X 1/2 4 35 <td< td=""><td>17</td><td>10861</td><td>NUT, KEPS LOCK 1/4-20 ZINC</td><td>2</td></td<>	17	10861	NUT, KEPS LOCK 1/4-20 ZINC	2
20 14023 KNOB, BALL 1-3/8 W/ 1/2-13 THD BLK 1 21 55010 SPACER, HANDWHEEL 5/8"ID X 3/4"L 1 22 10046 NUT, HEX 5/8-11 ZINC 1 23 54005 LINKAGE, CUT-CONTROL, KL-14 1 24 54006 FORK, KL-14 1 25 10202 SCREW, CAP 1/2-20 X 3 1 26 54022 FORK LINKAGE SPACER 2 27 10205 NUT, HEX LOCK 1/2-20 ZINC 1 28 54023 FORK WHEEL SPACER 3/4 x 1-3/8 2 29 52001 WHEEL 4 X 1-1/2 X 3/4"BRG. ALUW/RUB 2 30 10009 WASHER, FLAT 3/4 SAE ZINC 6 31 10306 PIN, COTTER 3/16 X 1-1/2 4 32 42127 RIVET, NYLON PUSH-IN PANEL 1 33 54007 CLIP, BLADE GUARD RETAINING 1 34 10830 SCREW, MACHINE PPH 10-32 X 1/2 4 35 10832 NUT, KEPS LOCK 10-32 ZINC 4 36 54008 GUIDE BAR, KL-14 1 37 10885 SCR	18	50550	SLEEVE, BRASS 1/2" TAPERED	1
21 55010 SPACER, HANDWHEEL 5/8"ID X 3/4"L 1 22 10046 NUT, HEX 5/8-11 ZINC 1 23 54005 LINKAGE, CUT-CONTROL, KL-14 1 24 54006 FORK, KL-14 1 25 10202 SCREW, CAP 1/2-20 X 3 1 26 54022 FORK LINKAGE SPACER 2 27 10205 NUT, HEX LOCK 1/2-20 ZINC 1 28 54023 FORK WHEEL SPACER 3/4 X 1-3/8 2 29 52001 WHEEL 4 X 1-1/2 X 3/4"BRG. ALUM/RUB 2 30 10009 WASHER, FLAT 3/4 SAE ZINC 6 31 10306 PIN, COTTER 3/16 X 1-1/2 4 32 42127 RIVET, NYLON PUSH-IN PANEL 1 33 54007 CLIP, BLADE GUARD RETAINING 1 34 10830 SCREW, MACHINE PPH 10-32 X 1/2 4 35 10832 NUT, KEPS LOCK 10-32 ZINC 4 36 54008 GUIDE BAR, KL-14 1 37 10885 SCREW, CAP 3/8-24 X 3 1 38 50024 WHEEL 4 X 1-3/8	19	10411	SCREW, SKT HD. CAP 1/2-13 X 4" ZINC	1
22 10046 NUT, HEX 5/8-11 ZINC 1 23 54005 LINKAGE, CUT-CONTROL, KL-14 1 24 54006 FORK, KL-14 1 25 10202 SCREW, CAP 1/2-20 X 3 1 26 54022 FORK LINKAGE SPACER 2 27 10205 NUT, HEX LOCK 1/2-20 ZINC 1 28 54023 FORK WHEEL SPACER 3/4 X 1-3/8 2 29 52001 WHEEL 4 X 1-1/2 X 3/4"BRG. ALUM/RUB 2 30 10009 WASHER, FLAT 3/4 SAE ZINC 6 31 10306 PIN, COTTER 3/16 X 1-1/2 4 32 42127 RIVET, NYLON PUSH-IN PANEL 1 33 54007 CLIP, BLADE GUARD RETAINING 1 34 10830 SCREW, MACHINE PPH 10-32 X 1/2 4 35 10832 NUT, KEPS LOCK 10-32 ZINC 4 36 54008 GUIDE BAR, KL-14 1 37 10885 SCREW, CAP 3/8-24 X 3 1 38 50024 WHEEL 4 X 1-3/8 X 3/8"BORE 1 39 10011 SPACER, STEEL 5/80D X	20	14023	KNOB, BALL 1-3/8 W/ 1/2-13 THD BLK	1
23 54005 LINKAGE, CUT-CONTROL, KL-14 1 24 54006 FORK, KL-14 1 25 10202 SCREW, CAP 1/2-20 X 3 1 26 54022 FORK LINKAGE SPACER 2 27 10205 NUT, HEX LOCK 1/2-20 ZINC 1 28 54023 FORK WHEEL SPACER 3/4 x 1-3/8 2 29 52001 WHEEL 4 X 1-1/2 X 3/4"BRG. ALUM/RUB 2 30 10009 WASHER, FLAT 3/4 SAE ZINC 6 31 10306 PIN, COTTER 3/16 X 1-1/2 4 32 42127 RIVET, NYLON PUSH-IN PANEL 1 33 54007 CLIP, BLADE GUARD RETAINING 1 34 10830 SCREW, MACHINE PPH 10-32 X 1/2 4 35 10832 NUT, KEPS LOCK 10-32 ZINC 4 36 54008 GUIDE BAR, KL-14 1 37 10885 SCREW, CAP 3/8-24 X 3 1 38 50024 WHEEL 4 X 1-3/8 X 3/8"BORE 1 39 10011 SPACER, STEEL 5/80D X 3/8ID X 3/8T 1 40 10058 NUT, HEX	21	55010	SPACER, HANDWHEEL 5/8"ID X 3/4"L	1
24 54006 FORK, KL-14 1 25 10202 SCREW, CAP 1/2-20 X 3 1 26 54022 FORK LINKAGE SPACER 2 27 10205 NUT, HEX LOCK 1/2-20 ZINC 1 28 54023 FORK WHEEL SPACER 3/4 x 1-3/8 2 29 52001 WHEEL 4 X 1-1/2 X 3/4"BRG. ALUM/RUB 2 30 10009 WASHER, FLAT 3/4 SAE ZINC 6 31 10306 PIN, COTTER 3/16 X 1-1/2 4 32 42127 RIVET, NYLON PUSH-IN PANEL 1 33 54007 CLIP, BLADE GUARD RETAINING 1 34 10830 SCREW, MACHINE PPH 10-32 X 1/2 4 35 10832 NUT, KEPS LOCK 10-32 ZINC 4 36 54008 GUIDE BAR, KL-14 1 37 10885 SCREW, CAP 3/8-24 X 3 1 38 50024 WHEEL 4 X 1-3/8 X 3/8"BORE 1 39 10011 SPACER, STEEL 5/8OD X 3/8ID X 3/8T 1 40 10058 NUT, HEX LOCK 3/8-24 W/ NYLON PATCH 1 41 54009	22	10046	NUT, HEX 5/8-11 ZINC	1
25 10202 SCREW, CAP 1/2-20 X 3 1 26 54022 FORK LINKAGE SPACER 2 27 10205 NUT, HEX LOCK 1/2-20 ZINC 1 28 54023 FORK WHEEL SPACER 3/4 x 1-3/8 2 29 52001 WHEEL 4 X 1-1/2 X 3/4*BRG. ALUM/RUB 2 30 10009 WASHER, FLAT 3/4 SAE ZINC 6 31 10306 PIN, COTTER 3/16 X 1-1/2 4 32 42127 RIVET, NYLON PUSH-IN PANEL 1 33 54007 CLIP, BLADE GUARD RETAINING 1 34 10830 SCREW, MACHINE PPH 10-32 X 1/2 4 35 10832 NUT, KEPS LOCK 10-32 ZINC 4 36 54008 GUIDE BAR, KL-14 1 37 10885 SCREW, CAP 3/8-24 X 3 1 38 50024 WHEEL 4 X 1-3/8 X 3/8*BORE 1 39 10011 SPACER, STEEL 5/80D X 3/8ID X 3/8T 1 40 10058 NUT, HEX LOCK 3/8-24 W/ NYLON PATCH 1 41 54009 BELT GUARD, KL-14 1 42 10018	23	54005	LINKAGE, CUT-CONTROL, KL-14	1
26 54022 FORK LINKAGE SPACER 2 27 10205 NUT, HEX LOCK 1/2-20 ZINC 1 28 54023 FORK WHEEL SPACER 3/4 x 1-3/8 2 29 52001 WHEEL 4 X 1-1/2 X 3/4"BRG. ALUM/RUB 2 30 10009 WASHER, FLAT 3/4 SAE ZINC 6 31 10306 PIN, COTTER 3/16 X 1-1/2 4 32 42127 RIVET, NYLON PUSH-IN PANEL 1 33 54007 CLIP, BLADE GUARD RETAINING 1 34 10830 SCREW, MACHINE PPH 10-32 X 1/2 4 35 10832 NUT, KEPS LOCK 10-32 ZINC 4 36 54008 GUIDE BAR, KL-14 1 37 10885 SCREW, CAP 3/8-24 X 3 1 38 50024 WHEEL 4 X 1-3/8 X 3/8"BORE 1 39 10011 SPACER, STEEL 5/80D X 3/8ID X 3/8T 1 40 10058 NUT, HEX LOCK 3/8-24 W/ NYLON PATCH 1 41 54009 BELT GUARD, KL-14 1 42 10018 SCREW, CAP 1/4-20 X 3/4 2	24	54006	FORK, KL-14	1
27 10205 NUT, HEX LOCK 1/2-20 ZINC 1 28 54023 FORK WHEEL SPACER 3/4 x 1-3/8 2 29 52001 WHEEL 4 X 1-1/2 X 3/4"BRG. ALUM/RUB 2 30 10009 WASHER, FLAT 3/4 SAE ZINC 6 31 10306 PIN, COTTER 3/16 X 1-1/2 4 32 42127 RIVET, NYLON PUSH-IN PANEL 1 33 54007 CLIP, BLADE GUARD RETAINING 1 34 10830 SCREW, MACHINE PPH 10-32 X 1/2 4 35 10832 NUT, KEPS LOCK 10-32 ZINC 4 36 54008 GUIDE BAR, KL-14 1 37 10885 SCREW, CAP 3/8-24 X 3 1 38 50024 WHEEL 4 X 1-3/8 X 3/8"BORE 1 39 10011 SPACER, STEEL 5/80D X 3/8ID X 3/8T 1 40 10058 NUT, HEX LOCK 3/8-24 W/ NYLON PATCH 1 41 54009 BELT GUARD, KL-14 1 42 10018 SCREW, CAP 1/4-20 X 3/4 2	25	10202	SCREW, CAP 1/2-20 X 3	1
28 54023 FORK WHEEL SPACER 3/4 x 1-3/8 2 29 52001 WHEEL 4 X 1-1/2 X 3/4"BRG. ALUM/RUB 2 30 10009 WASHER, FLAT 3/4 SAE ZINC 6 31 10306 PIN, COTTER 3/16 X 1-1/2 4 32 42127 RIVET, NYLON PUSH-IN PANEL 1 33 54007 CLIP, BLADE GUARD RETAINING 1 34 10830 SCREW, MACHINE PPH 10-32 X 1/2 4 35 10832 NUT, KEPS LOCK 10-32 ZINC 4 36 54008 GUIDE BAR, KL-14 1 37 10885 SCREW, CAP 3/8-24 X 3 1 38 50024 WHEEL 4 X 1-3/8 X 3/8"BORE 1 39 10011 SPACER, STEEL 5/80D X 3/8ID X 3/8T 1 40 10058 NUT, HEX LOCK 3/8-24 W/ NYLON PATCH 1 41 54009 BELT GUARD, KL-14 1 42 10018 SCREW, CAP 1/4-20 X 3/4 2	26	54022	FORK LINKAGE SPACER	2
29 52001 WHEEL 4 X 1-1/2 X 3/4"BRG. ALUM/RUB 2 30 10009 WASHER, FLAT 3/4 SAE ZINC 6 31 10306 PIN, COTTER 3/16 X 1-1/2 4 32 42127 RIVET, NYLON PUSH-IN PANEL 1 33 54007 CLIP, BLADE GUARD RETAINING 1 34 10830 SCREW, MACHINE PPH 10-32 X 1/2 4 35 10832 NUT, KEPS LOCK 10-32 ZINC 4 36 54008 GUIDE BAR, KL-14 1 37 10885 SCREW, CAP 3/8-24 X 3 1 38 50024 WHEEL 4 X 1-3/8 X 3/8"BORE 1 39 10011 SPACER, STEEL 5/80D X 3/8ID X 3/8T 1 40 10058 NUT, HEX LOCK 3/8-24 W/ NYLON PATCH 1 41 54009 BELT GUARD, KL-14 1 42 10018 SCREW, CAP 1/4-20 X 3/4 2	27	10205	NUT, HEX LOCK 1/2-20 ZINC	1
30 10009 WASHER, FLAT 3/4 SAE ZINC 6 31 10306 PIN, COTTER 3/16 X 1-1/2 4 32 42127 RIVET, NYLON PUSH-IN PANEL 1 33 54007 CLIP, BLADE GUARD RETAINING 1 34 10830 SCREW, MACHINE PPH 10-32 X 1/2 4 35 10832 NUT, KEPS LOCK 10-32 ZINC 4 36 54008 GUIDE BAR, KL-14 1 37 10885 SCREW, CAP 3/8-24 X 3 1 38 50024 WHEEL 4 X 1-3/8 X 3/8"BORE 1 39 10011 SPACER, STEEL 5/80D X 3/8ID X 3/8T 1 40 10058 NUT, HEX LOCK 3/8-24 W/ NYLON PATCH 1 41 54009 BELT GUARD, KL-14 1 42 10018 SCREW, CAP 1/4-20 X 3/4 2	28	54023	FORK WHEEL SPACER 3/4 x 1-3/8	2
31 10306 PIN, COTTER 3/16 X 1-1/2 4 32 42127 RIVET, NYLON PUSH-IN PANEL 1 33 54007 CLIP, BLADE GUARD RETAINING 1 34 10830 SCREW, MACHINE PPH 10-32 X 1/2 4 35 10832 NUT, KEPS LOCK 10-32 ZINC 4 36 54008 GUIDE BAR, KL-14 1 37 10885 SCREW, CAP 3/8-24 X 3 1 38 50024 WHEEL 4 X 1-3/8 X 3/8"BORE 1 39 10011 SPACER, STEEL 5/80D X 3/8ID X 3/8T 1 40 10058 NUT, HEX LOCK 3/8-24 W/ NYLON PATCH 1 41 54009 BELT GUARD, KL-14 1 42 10018 SCREW, CAP 1/4-20 X 3/4 2	29	52001	WHEEL 4 X 1-1/2 X 3/4"BRG. ALUM/RUB	2
32 42127 RIVET, NYLON PUSH-IN PANEL 1 33 54007 CLIP, BLADE GUARD RETAINING 1 34 10830 SCREW, MACHINE PPH 10-32 X 1/2 4 35 10832 NUT, KEPS LOCK 10-32 ZINC 4 36 54008 GUIDE BAR, KL-14 1 37 10885 SCREW, CAP 3/8-24 X 3 1 38 50024 WHEEL 4 X 1-3/8 X 3/8"BORE 1 39 10011 SPACER, STEEL 5/8OD X 3/8ID X 3/8T 1 40 10058 NUT, HEX LOCK 3/8-24 W/ NYLON PATCH 1 41 54009 BELT GUARD, KL-14 1 42 10018 SCREW, CAP 1/4-20 X 3/4 2	30	10009	WASHER, FLAT 3/4 SAE ZINC	6
33 54007 CLIP, BLADE GUARD RETAINING 1 34 10830 SCREW, MACHINE PPH 10-32 X 1/2 4 35 10832 NUT, KEPS LOCK 10-32 ZINC 4 36 54008 GUIDE BAR, KL-14 1 37 10885 SCREW, CAP 3/8-24 X 3 1 38 50024 WHEEL 4 X 1-3/8 X 3/8"BORE 1 39 10011 SPACER, STEEL 5/80D X 3/8ID X 3/8T 1 40 10058 NUT, HEX LOCK 3/8-24 W/ NYLON PATCH 1 41 54009 BELT GUARD, KL-14 1 42 10018 SCREW, CAP 1/4-20 X 3/4 2	31	10306	PIN, COTTER 3/16 X 1-1/2	4
34 10830 SCREW, MACHINE PPH 10-32 X 1/2 4 35 10832 NUT, KEPS LOCK 10-32 ZINC 4 36 54008 GUIDE BAR, KL-14 1 37 10885 SCREW, CAP 3/8-24 X 3 1 38 50024 WHEEL 4 X 1-3/8 X 3/8"BORE 1 39 10011 SPACER, STEEL 5/8OD X 3/8ID X 3/8T 1 40 10058 NUT, HEX LOCK 3/8-24 W/ NYLON PATCH 1 41 54009 BELT GUARD, KL-14 1 42 10018 SCREW, CAP 1/4-20 X 3/4 2	32	42127	RIVET, NYLON PUSH-IN PANEL	1
35 10832 NUT, KEPS LOCK 10-32 ZINC 4 36 54008 GUIDE BAR, KL-14 1 37 10885 SCREW, CAP 3/8-24 X 3 1 38 50024 WHEEL 4 X 1-3/8 X 3/8"BORE 1 39 10011 SPACER, STEEL 5/8OD X 3/8ID X 3/8T 1 40 10058 NUT, HEX LOCK 3/8-24 W/ NYLON PATCH 1 41 54009 BELT GUARD, KL-14 1 42 10018 SCREW, CAP 1/4-20 X 3/4 2	33	54007	CLIP, BLADE GUARD RETAINING	1
36 54008 GUIDE BAR, KL-14 1 37 10885 SCREW, CAP 3/8-24 X 3 1 38 50024 WHEEL 4 X 1-3/8 X 3/8"BORE 1 39 10011 SPACER, STEEL 5/8OD X 3/8ID X 3/8T 1 40 10058 NUT, HEX LOCK 3/8-24 W/ NYLON PATCH 1 41 54009 BELT GUARD, KL-14 1 42 10018 SCREW, CAP 1/4-20 X 3/4 2	34	10830	SCREW, MACHINE PPH 10-32 X 1/2	4
37 10885 SCREW, CAP 3/8-24 X 3 1 38 50024 WHEEL 4 X 1-3/8 X 3/8"BORE 1 39 10011 SPACER, STEEL 5/8OD X 3/8ID X 3/8T 1 40 10058 NUT, HEX LOCK 3/8-24 W/ NYLON PATCH 1 41 54009 BELT GUARD, KL-14 1 42 10018 SCREW, CAP 1/4-20 X 3/4 2	35	10832	NUT, KEPS LOCK 10-32 ZINC	4
38 50024 WHEEL 4 X 1-3/8 X 3/8"BORE 1 39 10011 SPACER, STEEL 5/80D X 3/8ID X 3/8T 1 40 10058 NUT, HEX LOCK 3/8-24 W/ NYLON PATCH 1 41 54009 BELT GUARD, KL-14 1 42 10018 SCREW, CAP 1/4-20 X 3/4 2	36	54008	GUIDE BAR, KL-14	1
39 10011 SPACER, STEEL 5/80D X 3/8ID X 3/8T 1 40 10058 NUT, HEX LOCK 3/8-24 W/ NYLON PATCH 1 41 54009 BELT GUARD, KL-14 1 42 10018 SCREW, CAP 1/4-20 X 3/4 2	37	10885	SCREW, CAP 3/8-24 X 3	1
40 10058 NUT, HEX LOCK 3/8-24 W/ NYLON PATCH 1 41 54009 BELT GUARD, KL-14 1 42 10018 SCREW, CAP 1/4-20 X 3/4 2	38	50024	WHEEL 4 X 1-3/8 X 3/8"BORE	1
41 54009 BELT GUARD, KL-14 1 42 10018 SCREW, CAP 1/4-20 X 3/4 2	39	10011	SPACER, STEEL 5/80D X 3/8ID X 3/8T	1
42 10018 SCREW, CAP 1/4-20 X 3/4 2	40	10058	NUT, HEX LOCK 3/8-24 W/ NYLON PATCH	1
	41	54009	BELT GUARD, KL-14	1
	42	10018	SCREW, CAP 1/4-20 X 3/4	2
43 54010 AXLE SHAFT, 3/4" DIA X 18-9/16 1	43	54010	AXLE SHAFT, 3/4" DIA X 18-9/16	1
44 79013 WHEEL, 8 X 2-1/2 X 3/4"BRG.POLY HUB 2	44	79013	WHEEL, 8 X 2-1/2 X 3/4"BRG.POLY HUB	2



ILLUSTRATION 2: ARBOR & BLADE GUARD GROUPING



Printed in USA ©2015 клк

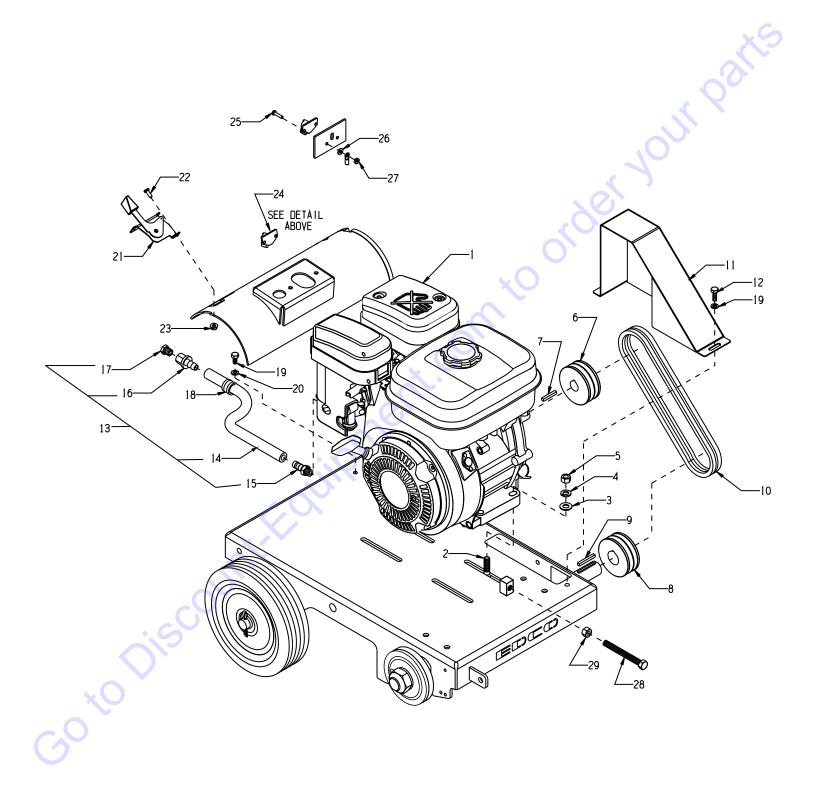




	PARTS LISTING - ILLUSTRATION 2 :ARBOR & BLADE GUARD GROUPING		
ITEM#	PART#	DESCRIPTION	QTY.
1	54011A	ARBOR, ASSY. COMPLETE (ITEMS 2-10)	1
2	54011	ARBOR SHAFT, 15.8" L, KL-14	1
3	50222	BEARING, BALL 1" TPB	2
4	40317	KEY 1/4SQ X 1-5/8	1
5	55009	WASHER, LOCK, INT. TOOTH 1"	1
6	50019	NUT, HEX JAM 1-14 ZINC GRADE A	1
7	52125	SHEAVE 2.75"OD X 2GR.3V X 1"BORE	1
8	56026	ARBOR BACKING PLATE 4"	1
9	10211	PIN, ROLL 5/16 X 2	1
10	56025	ARBOR BLADE CAP 4"OD W/1"HOLE	1
11	10907	SCREW, CAP 3/8-16 X 3/4	4
12	10811	WASHER, LOCK 3/8 ZINC	4
13	54012	GUARD, ARBOR, KL-14	1
14	10018	SCREW, CAP 1/4-20 X 3/4	5
15	10038	WASHER, LOCK 1/4 ZINC	2
16	54013	GUARD, BLADE 14", KL-14 DOWNCUT	1
17	81001	SCREW, CAP 1/2-13 X 4	1
18	12121	WASHER, 1"OD X 17/32"ID X 21G ZINC	2
19	54015	HOSE, WATER 1/4" D X 4-1/4	2
20	99323	BARBED FITTING, "Y" 1/4"HOSE	1
21	54016	HOSE, WATER 1/4" D X 14"	1
22	10714	CLAMP, HOSE, SAE #4, ADJ. TO 5/8"	1
23	97034	BARB, 1/4HOSE X 1/4MPT (BRASS)	1
24	54017	BRACKET, WATER VALVE, KL-14	1
25	10711	VALVE, BALL 1/2 FPT	1
26	10861	NUT, KEPS LOCK 1/4-20 ZINC	2
27	10602	WASHER, FLAT 1/4 SAE ZINC	2
28	54025	FLAP, SPLASH 2.5 X 5	1
29	10013	NUT, HEX 1/4-20 ZINC	1



ILLUSTRATION 3: ENGINE & BELT DRIVE GROUPING

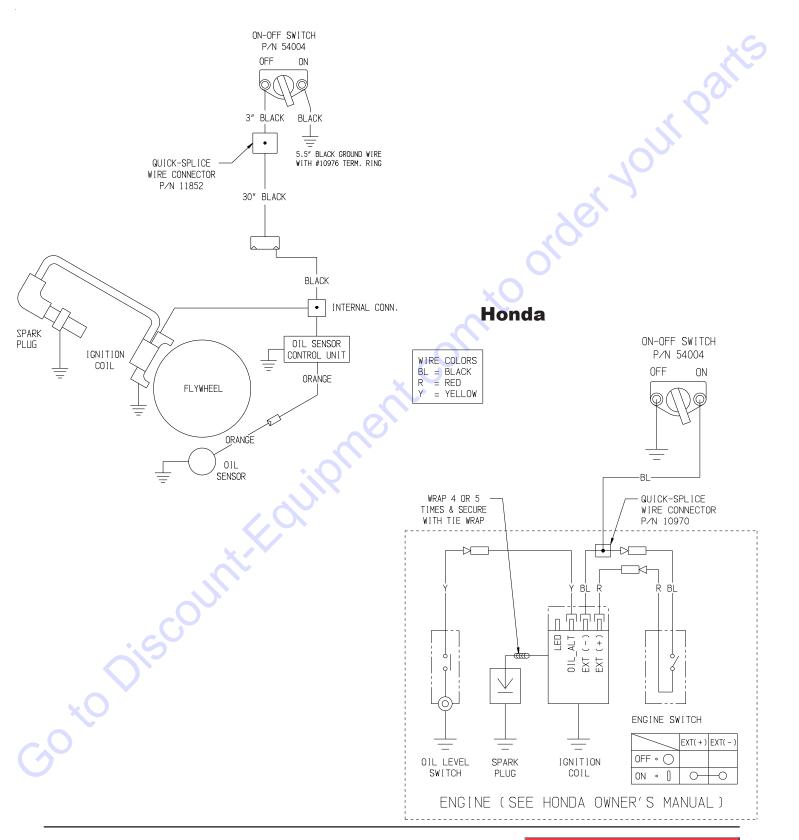


	PARTS LISTI	NG - ILLUSTRATION 3: ENGINE & BELT DRIVE GROUPING	
ITEM#	PART#	DESCRIPTION	QTY.
1	15092	ENGINE, SUBARU 7HP SP-210 (SHOWN)	1
	15048	ENGINE, HONDA GX200U-QXC9 (NOT SHOWN)	1
2	10817	BOLT, CARRIAGE 5/16-18 X 1-1/2 F.T.	4
3	10213	WASHER, FLAT 5/16 SAE ZINC	4
4	10801	WASHER, LOCK 5/16 ZINC	4
5	10807	NUT, HEX 5/16-18 ZINC	4
6	40694	SHEAVE 2.75"OD X 2GR.3V X 3/4"BORE	1
7	10170	KEY 3/16SQ X 1-3/4	1
8	52125	SHEAVE 2.75"OD X 2GR.3V X 1"BORE	1
9	40317	KEY 1/4SQ X 1-5/8	1
10	36921	BELT 3VX-250 COG	2
11	54009	BELT GUARD, KL-14	1
12	11811	SCREW, HEX CAP 1/4-20 X 3/4 ZINC	2
13	54021	OIL DRAIN KIT (SUBARU) INCLUDES ITEMS 14-17	1
	54028	OIL DRAIN KIT (HONDA)	1
14	54018	HOSE, PUSH ON 3/8" ID X 9"	1
15	54020	BARB, PUSH-ON 3/8 HOSE X 1/4 MPT (SUBARU)	1
	11541	BARB, PUSH-ON 3/8 HOSE XM10-1.25 MALE (HONDA)	1
16	11544	BARB, PUSH-ON 3/8 HOSE X 1/4FPT	1
17	10776	PIPE PLUG 1/4 NPT (BRASS)	1
18	11565	CLAMP, LOOM, 5/8" (SAE SIZE 10)	1
19	10846	SCREW, CAP STSHW 1/4-20 X 1/2	1
20	10038	WASHER, LOCK 1/4 ZINC	3
21	54019	LEVER, THROTTLE, KL-14, 14" (SUBARU) LEVER, THROTTLE, KL-14, CUT TO 11-1/2" (HONDA)	1
22	10830	SCREW, MACHINE PPH 10-32 X 1/2	2
23	10832	NUT, KEPS LOCK 10-32 ZINC	2
24	54004	SWITCH, POWER FOR SUBARU SP210	1
		ADDITIONAL PARTS REQ'D: (NOT SHOWN)	
	50084	TERM., RING #10 16-14GA. INSULATED	1
	10976	TERM., RING 3/8 12-10GA. INSULATED	1 1
	10970	CONN., WIRE QUICK-SPLICE 18-14 GA.	1
	11852	CONNECTOR, BUTT 22-16GA. INSULATED RED	1
	36042 11853	CLIP, NATURAL CORD, 1/8 X 1/4	3
	10982	CONNECTOR, BULLET STD. 16-14GA.BLUE TIE, CABLE, BLACK NYLON 11-1/4"	1 1
25	10362	SCREW, MACHINE 8-32 X 3/4	2
26	10831	WASHER, LOCK, INT. TOOTH #10	1
27	10462	NUT, KEPS LOCK 8-32 ZINC	2
28	52015	BOLT, TAP 3/8-16 X 3-1/2	1
	-		-
29	10404	NUT, HEX 3/8-16 ZINC	1



SWITCH & ENGINE WIRING DIAGRAM

Subaru



PARTS FINDER Search Website Search Website Search Website Search Website







Discount-Equipment.com is your online resource for quality parts & equipment.

Florida: 561-964-4949 Outside Florida TOLL FREE: 877-690-3101

Need parts?

Click on this link: http://www.discount-equipment.com/category/5443-parts/ and choose one of the options to help get the right parts and equipment you are looking for. Please have the machine model and serial number available in order to help us get you the correct parts. If you don't find the part on the website or on one of the online manuals, please fill out the request form and one of our experienced staff members will get back to you with a quote for the right part that your machine needs.

We sell worldwide for the brands: Genie, Terex, JLG, MultiQuip, Mikasa, Essick, Whiteman, Mayco, Toro Stone, Diamond Products, Generac Magnum, Airman, Haulotte, Barreto, Power Blanket, Nifty Lift, Atlas Copco, Chicago Pneumatic, Allmand, Miller Curber, Skyjack, Lull, Skytrak, Tsurumi, Husquvarna Target, Stow, Wacker, Sakai, Mi-T-M, Sullair, Basic, Dynapac, MBW, Weber, Bartell, Bennar Newman, Haulotte, Ditch Runner, Menegotti, Morrison, Contec, Buddy, Crown, Edco, Wyco, Bomag, Laymor, EZ Trench, Bil-Jax, F.S. Curtis, Gehl Pavers, Heli, Honda, ICS/PowerGrit, IHI, Partner, Imer, Clipper, MMD, Koshin, Rice, CH&E, General Equipment, Amida, Coleman, NAC, Gradall, Square Shooter, Kent, Stanley, Tamco, Toku, Hatz, Kohler, Robin, Wisconsin, Northrock, Oztec, Toker TK, Rol-Air, APT, Wylie, Ingersoll Rand / Doosan, Innovatech, Con X, Ammann, Mecalac, Makinex, Smith Surface Prep,Small Line, Wanco, Yanmar