

TC35/TC35E

Compact Crawler Excavator

OPERATING	7,720 – 7,980 lbs
WEIGHT	(3,500 – 3,620 kg)
NET ENGINE	32.5 hp
POWER	(23.8 kW)
MAX DIG DEPTH	11' 10" (3.6 m)
MAX REACH	18' 9" (5.7 m)





Operating Data, Standard Equipment	
Operating weight (rubber crawlers)	7,720 lbs (3,500 kg)
Operating weight (steel crawlers)	7,980 lbs (3,620 kg)
Overall length (travel position)	10' 8" (3.3 m)
Overall height (travel position)	11' 5" (3.5 m)
Total length (trailer transport position)	16' 9" (5.1 m)
Total height (top of cab)	8' 3" (2.5 m)
Total width (uppercarriage)	4' 6" (1.4 m)
Total width (undercarriage)	4' 9" (1.5 m)
Uppercarriage tailswing	4' 4" (1.3 m)
Working envelope (180° / 360°)	9' 7" / 10' 6" (3.0 / 3.2 m)
Ground clearance	12" (300 mm)
Bucket digging force (SAE J 1179)*	8,026 lbs (35,701 N)
Stick digging force (SAE J 1179)*	3,645 lbs (16,200 N)
Ground pressure (rubber crawlers)	4.4 psi (0.31 daN/cm ²)
Ground pressure (steel crawlers)	4.5 psi (0.32 daN/cm ²)

*Standard equipment, may vary with different bucket and/or dipperstick.



Specifications

Engine	
Manufacturer, model	Mitsubishi, S 4L
Туре	4-cylinder diesel engine
Combustion	4-stroke, swirl chamber injection
Displacement	107 in ³ (1.76 L)
Net power rating at 2,100 rpm (SAE J	1349) 32.5 hp (23.8 kW)
Cooling system	Water
Electrical System	

Nominal voltage	12 V
Battery	12 V / 74 Ah

Power Transmissio

Two-stage hydrostatic travel drive with axial piston variable displacement
motor and reduction gear (fully enclosed). Brake valve for downhill drive.
Travel speeds (forward and reverse):

1st speed range / 2nd speed range	0-1.7 / 2.9 mph (0-2.7 / 4.6 km/h)
Gradeability	60%
Drawbar pull, 1st speed range	6,975 lbs (3,100 daN)
Travel motion clarm (accustic signal) as standard	

Travel motion alarm (acoustic signal) as standard.

Undercarriage

Maintenance-friendly crawler-type undercarriage. Idler suspension with hydraulic crawler tensioning.		
Width rubber crawlers / steel crawlers	12" / 12" (300 / 300 mm)	
Tread width	3' 9" (1.2 m)	
Total length (sprocket - idler)	5' 1" (1.6 m)	
Total length (undercarriage)	6' 6" (2.0 m)	

Dozer Blade

Dozer blade available in "standard" and "extra-long" version (referring to distance crawler - dozer blade), independent of drive train and sensitive control via hand lever. Width x height 59" x 14" (1,510 x 360 mm) Cut below ground (standard/ovtro long) 10 01/11 71 (000/000 mm)

12.6"/11.7" (320/298 mm)
8"/17.6" (202/447 mm)
22.5° / 31°
9.7° / 7.7°

Steering

Independent control of tracks via hand controls or foot pedals.

Swing System

Swing speed

0 - 10.5 rpm

Swing brake: Hydrostatic drive also provides dynamic braking. Additional spring-loaded multi-disc brake automatically acting when the swing control lever is in neutral position.



Hydraulic System			
S-axial-piston variable displacement pump, load-sensing and load- ndependent flow division (LUDV) for all work functions and travel drive, 3 simultaneous movements possible.			
Working pressure		3,62	5 psi (250 bar)
Variable pump capacity maximu	ım	26	gpm (99 Lpm)
Return line filter with electric contamination indicator. Compact hydraulic oil radiator provided as standard. Boom, dipperstick and articulated cylinders with end-position damping on both sides, bucket retract function with one-side end-position damping.			
Additional control circuit for wo	rk attachments pr	ovided as	s standard.
Maximum working pressure		3,050	0 psi (210 bar)
Hydraulic power	12 gpm (45 Lpm 11 gpm (40 Lpm	, ,	1 ()
Open return as standard on HR can be activated proportionally.	16 and optional or	1 HR16E.	All functions
Two servo-assisted four-way control levers for excavator operations.			
Safety cut-off of all functions as soon as driver leaves cab.			
HR16 has metric hydraulic hose	e fittings. HR16E h	as J.I.C.	fittings.
Knickmatik®			
Lateral parallel adjustment of b	oom arrangement	at full di	gging depth.
Angle of artic./ lateral adjustme	nt left	60°/18"	(60°/445 mm)
Angle of artic./ lateral adjustme	nt right	60°/23"	(60°/595 mm)

Cab (Optional)

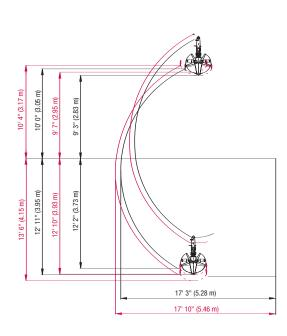
Spacious, sound-insulated full-vision steel cab with two equally large doors. TOPS certified. Safety glass windows. Thermo windows tinted in green. Skylight thermo window. Front window supported by pneumatic springs, lockable in place for ventilation and slideable under cab roof. Windshield washer. Glove box. Instrument panel, on the right side of the operator's seat with visual and acoustic warning device. Left-hand, outside rear-view mirror. Cab heating with windshield defroster through coolant heat exchanger and 2-setting fan and ventilating mode in summer. Fabric-covered, hydraulically cushioned operator's seat with height-adjustable armrests, height, tilt and weight adjustments and lap belt.

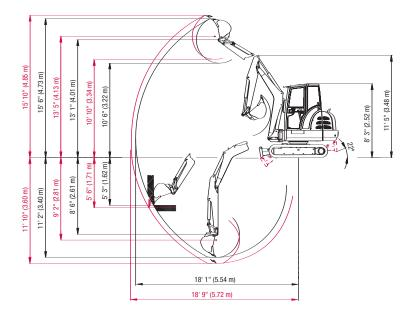
Working floodlight Halogen H-3.

Fluid Capacities	
Fuel tank	13.7 gal (52 L)
Hydraulic system	24 gal (91 L)

Compact Crawler Excavator TC35/TC35E

Working Ranges & Dimensions



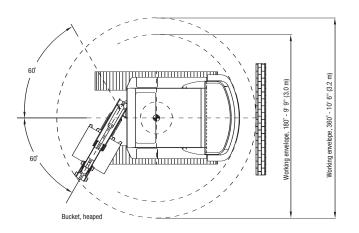


Dipperstick 63" (1.6 m)
Dipperstick 71" (1.8 m)

Lifting Cap	pacities	s: 63"	(1.6 m) Dipp	erstick	C						
Unit: x 1,000 lbs (N	Aetric tons)				Load radius	from the o	center of the	e ring gear				
Bucket hinge pin height	6' 7" (2.0 m)		8' 2" (2.5 m)		9' 10" (3.0 m)		11' 6" (3.5 m)		13' 1" (4.0 m)		14' 9" (4.5 m)	
	End	Side	End	Side	End	Side	End	Side	End	Side	End	Side
6' 7" (2.0 m) Supported by blade	_	_	2.42 (1.10)	2.35 (1.07)	2.27 (1.03)	1.80 (0.82)	2.16 (0.98)	1.39 (0.63)	2.00 (0.91)	1.12 (0.51)	1.80 (0.82)	0.92 (0.42)
Traveling	-	-	2.35 (1.07)	2.20 (1.00)	2.09 (0.95)	1.72 (0.78)	1.36 (0.62)	1.32 (0.60)	1.21 (1.55)	1.08 (0.49)	0.92 (0.42)	0.86 (0.39)
3' 3" (1.0 m) Supported by blade	5.57 (2.53)	2.97 (1.35)	4.09 (1.86)	2.16 (0.98)	3.06 (1.39)	1.67 (0.76)	2.53 (1.15)	1.32 (0.60)	1.21 (0.96)	1.08 (0.49)	1.83 (0.83)	0.86 (0.40)
Traveling	3.19 (1.45)		2.22 (1.01)		1.74 (0.79)				1.06 (0.48)1			
0 Supported by blade	4.40 (2.00)	2.44 (1.11)	4.18 (1.90)	1.98 (0.90)	3.17 (1.44)	1.56 (0.71)	2.51 (1.14)	1.25 (0.57)	2.05 (0.93)	1.03 (0.47)	1.67 (0.76)	0.86 (0.39)
Traveling	2.53 (1.15)	2.35 (1.07)	1.98 (0.90)	1.85 (0.84)	1.56 (0.71)	1.47 (0.67)	1.23 (0.56)	1.19 (0.54)	1.08 (0.49)	0.97 (0.44)	0.90 (0.41)	0.84 (0.38)
- 3' 3" (- 1.0 m) Supported by blade	2.75 (1.25)	2.64 (1.20)	3.17 (1.44)	1.80 (0.82)	2.60 (1.18)	1.43 (0.65)	2.29 (1.04)	1.19 (0.54)	1.78 (0.81)	1.03 (0.47)	_	_
Traveling	2.38 (1.08)	2.31 (1.05)	1.78 (0.81)	1.69 (0.77)	1.30 (0.59)	.34 (0.61)	1.25 (0.57)	1.15 (0.52)	1.12 (0.51)	0.95 (0.43)	-	-

The above loads (all values in lbs x 1,000 resp. metric tons) are in compliance with SAE J 1097. They do not exceed 87% of hydraulic lifting capacity or 75% of tipping capacity. All values were determined with quick-attach system but without bucket. In case of mounted-on work attachments, the deadweights of the work attachments must be deducted from the permissible payloads. Work equipment: Rubber crawlers, dipperstick 63" (1.6 m).

Working Envelope / Top View



Work equipment: 63" (1.6 m) dipperstick

Attachments / Accessories

Optional	Accessories

Mechanical quick-coupler system for work tools (QMH)	
Luxury height-adjustable operator's seat with extra-high progressively adjustable to operator's weight. Seating has lengthwise adjustment.	
Dipperstick	71" (1.8 m)
Cab-mounted working floodlight (front and rear)	
Boom-mounted working floodlight	
Crane loading wire-rope harness	
Track shoes with "Felasto" tiles	
Quick-change adapter for hydraulic hammer	
Filling with biodegradable hydraulic oil, ester-based, VI 68	3
Immobilizer (anti-theft device)	
Dozer blade float	

Attachments / Accessories

Optional Accessories (TC35E only)	
Open (pressureless) hydraulic return	

Bucket quick-attach coupler

Attachments		
	TC35	TC35E
Open return	std.	opt.
Two way auxiliary hydraulics	std.	n.a.
Bucket quick-attach	std.	opt.
Direct pin-on buckets	opt.	std.
Floor mat	std.	n.a.
Single auxiliary hydraulic circuit	n.a.	std.

Bucket Options		
Pin-on Style / Quick Coupler	Capacity cu. ft.	(Liters)
10" (250 mm) H.D. Bucket	1.4	40
12" (300 mm) H.D. Bucket	1.6	45
16" (400 mm) H.D. Bucket	2.5	70
18" (450 mm) H.D. Bucket	2.8	80
20" (500 mm) H.D. Bucket	3.4	96
24" (600 mm) H.D. Bucket	4.0	113
36" (900 mm) Ditch-cleaning Bucket	6.4	181

For more information, product demonstration, or details on purchase, lease and rental

Hydraulic Hammer

Sound-insulated. Tools: Moil point or chisel point

plans, please contact your local Terex Distributor.



Terex Construction Americas

8800 Rostin Road
Southaven, MS 38671
USA

TEL 662-393-1800 SALES 866-837-3923 PARTS & TECH SUPPORT 888-201-6008 FAX 662-393-1700 EMAIL sales@terexca.com WEB terexca.com

Effective date: August 15, 2006. For further information, please contact your local distributor or the Terex sales office listed. Product specifications are subject to change without notice or obligation. The photographs and drawings in this brochure are for illustrative purposes only. Refer to the appropriate Operator's Manual for instructions on the proper use of this equipment. Failure to follow the appropriate Operator's Manual when using our equipment or to otherwise act irresponsibly may result in serious injury or death. Prices and specifications subject to change without notice. The only warranty applicable is the standard written warranty applicable to the particular product and sale. Terex makes no other warranty, expressed or implied. Products and services listed may be trademarks, service marks or trade-names of Terex' is a Registered Trademark of Terex Corporation in the USA and not put countries. Copyright ©2006 Terex Corporation